
Оксана Карп'юк

АНГЛІЙСЬКА МОВА

Підручник для 4 класу загальноосвітніх навчальних закладів



CONTENTS

Introduction	Personal Information	4-9
Unit 1	Getting Ready for School!	10-33
Unit 2	Free Time	34-65
Unit 3	Let's Celebrate!	66-97
Unit 4	The World of Nature	98-127
Unit 5	My City — My Home	128-155
Unit 6	On The Move	156-189
Appendix	Vocabulary	190-197
(Irregular Verbs	198-199



Listen and chant the rhyme.

LET'S LEARN ENGLISH!



What's your name? How old are you?

What's your e-mail? Your telephone, too?

Let's learn English — 1,2,3! Let's learn English,

you and me!



Listen and point to the right name.

- a B-I-L-L
- b L-I-Z
- c T-A-R-A-S
- d M-A-X

- e K-A-T-E
- f N-I-C-K
- g V-I-C-K-Y
- h O-K-S-A-N-A



Spell the names.

D-A-N

B-O-H-D-A-N

M-A-R-Y

P-O-L-L-Y

A-N-N

T-O-N-Y | S

She → Her

This is a girl.

Her name is Mary.

Remember!

He → His

This is a boy.

His name is Bill.

INFORMATION



Listen and complete.

- Hello, what's your name?
- Olena
- How old are you?
- I'т ...
- What's your telephone number?
- It's 0038-067-... 6536
- What's your e-mail?
- It's ...@i.ua
- Thank you, Olena.



ten, Voitenko, 903, Olena



Read, then speak about the girl.

This is a boy.

His name is Bill.

His surname is Smith.

He is from England.

He is nine.

He is a pupil in Year 4.

His e-mail is billsmith@post.com

His telephone number is 0044-730-287-5878



This is ... Her name is ...

..

Mary, Black, Spain, ten, Year 4, Mar@gmail.com, 0085-412-207-3443

1 300 3

Listen and sing the song.



1, 2, 3, 4, 5 — Say the numbers. You can try. 6, 7, 8, 9, 10 — It's so easy.

Try again.

20, 30, 45 —
Say the numbers.
You can try.
50, 60, 72 —
I can do it,
So can you.

2 Read the numbers.

thirteen fourteen fifteen

sixteen seventeen eighteen

eight

two three four nineteen twenty

eleven twelve

3

Listen and repeat.

20 twenty	50 fifty	80 eighty
30 thirty	60 sixty	90 ninety
40 forty	70 seventy	100 hundred

INFORMATION



Listen and read these numbers.

27	twenty-seven	75	seventy-five
----	--------------	----	--------------

34 thirty-four 82 eighty-two	our 82	2 eighty-two
------------------------------	--------	--------------

68 sixty-eight 500 five hundred

Remember!

You say: 61

You write: sixty-one

5 Say the numbers.



6 Listen and point to the number you hear.

- a) 10 or 2? b) 1 or 21?
- c) 13 or 30?
 - d) 40 or 14?
- e) 33 or 43?
 - f) 51 or 15?
- g) 16 or 60?



Match and act out.



- 1 What's your name?
- 2 What's your surname?
- 3 What's your e-mail?
- 4 How old are you?
- 5 Where are you from?



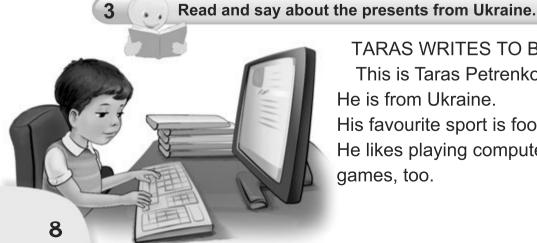
- a I'm nine years old.
- b It's galy@post.com
- c My name is Halyna.
- d My surname is Bondarenko.
- e I am from Ukraine.



Ask and answer in pairs.



- 1 What's your name?
- 2 How old are you?
- 3 Are you a pupil?
- 4 What's your e-mail?
- 5 What's your telephone number?
- 6 Where are you from?



TARAS WRITES TO BILL This is Taras Petrenko. He is from Ukraine. His favourite sport is football. He likes playing computer games, too.

His favourite colour is blue. Taras likes English.

In his letters he tells Bill about
Ukraine, his family and friends. Bill has
got some presents from Taras.
They are Christmas Vertep photos
and pysankas — coloured Easter eggs.





Say if the sentences are true or false.

- 1 Taras is Bill's e-mail friend.
- 2 His favourite sport is volleyball.
- 3 Taras likes playing football.
- 4 His favourite lesson is English.
- 5 Taras is from England.



Do the project and play the game.

WHO IS IT?

- 1 Take a piece of paper.
- 2 Write about your classmate.
- 3 In class put all the pieces of paper in a box.
- 4 Draw one out¹ and read it.
- 5 Guess who it is.

It's a girl.

Her favourite sport is ...
Her favourite colour (lesson) is ...
Her e-mail address (phone
number) is ...
Her friend is ...

¹to draw out

— витягати (з)



Listen and repeat.



scissors

['sızəz]



markers

['ma:kəz]



glue

[glu:]



crayons ['kreɪɒnz]



shop [∫pp]



Listen and say.



Nick: I need a pen, please.

Shop assistant: What colour?

Nick: Blue.

Shop assistant: That's two pounds,

please.

Nick: Thank you.



Ask and answer in pairs.



What do you need

for school? for English lesson? for Maths?

on?

— I need ...



4 0

Look and say.



It's six o'clock.



It's **half** past six.



It's eleven o'clock.



It's **half** past eleven.



Listen and read.

Dear Children,

Welcome to form 4. School starts on Tuesday at 8 o'clock. You need two copybooks, a pen, a pencil, an eraser and markers. School is over at 12 o'clock. See you on Tuesday in room 24. Your new teacher, Mrs Edwards.




Choose and say.

- 1 School starts on...
 - a) Monday
 - b) Tuesday
 - c) Wednesday
- 2 Children need...
 - a) a pen and scissors
 - b) markers and glue
 - c) copybooks and markers

- 3 School is over at...
 - a) 12 o'clock
 - b) 8 o'clock
 - c) 10 o'clock
- 4 Their teacher's name is ...
 - a) Mrs Alison
 - b) Miss Willkins
 - c) Mrs Edwards



Listen and say the rhyme.



Hold up your pencil!
Hold up your book!
Open it and take a look!
Use your book.
And put it down!
Touch the floor
And turn around.



FOR SCHOOL



Listen and read.

a uniform ['ju:nɪfɔ:m] school uniform, to wear a uniform. Do you wear a uniform at school? I like my new school uniform.

be over [bi'əʊvə] School is over, we can play. Summer is over, September comes. Holidays are over, and we go to school.

feel [fi:1], (felt) feel sorry, feel sad. I feel happy. I've got my birthday today. She feels sorry, her pet is ill. How do you feel? — I feel sad.



Listen and say.

Vicky: Hello, Kate. How are you?
Are you ready for school?
Kate: Well, I am fine.
I've got a new uniform
and a new bag
this year. What

about you? *Vicky:* My old uniform is OK.

Well, I feel sad...

Kate: Why?

Vicky: Summer is over. Holidays are over...

Kate: So what? We are

going to meet at school.

Isn't it nice?



Say if it is true or false.

- 1 Vicky has got an old uniform this year.
- 2 Vicky is happy to go to school.
- 3 Kate has got a new bag and a new uniform this year.
- 4 Kate feels sad because summer is over.
- 5 Kate is happy to meet her friends at school.



Talk to your classmate.



A: Hello! How are you?

B: Well, I feel...

A: Are you ready for school?

B: I've got a new... And you?











Listen and say the rhyme.

I've got pencils in my bag, Books and markers, too. I've got copybooks and a ruler, Scissors and some glue.

I've got crayons in my bag,

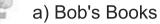
White, red, and blue.

I've got orange, brown and grey,

Green and yellow, too.

100

Read and match.




- b) Hamburger Hut
- c) School Bazaar
- d) Sweet World
- e) Clothes for You

1)3 for 2 pounds

YUMMY BARS Chocolate, vanilla, mango, banana

Tel: 747 3186 / 7



5

OPENING

Buy jeans – get a free hat! Tel: 747 1389

3

THIS WEEK

BACK TO SCHOOL SPECIAL

50% off all school bags blue, red, black and purple Tel: 747 2970





(4)

THIS WEEK ONLY:

Sunday - Thursday Buy a hamburger and chips, get a free cola Tel: 747 5893



5)

BOOKS!

Buy 1, get 1 free. Children's books, copybooks and more!

Tel: 747 6087



2

Listen and say.



Nick: Hi, Bill! Are you ready for school?

Bill: Well, I am going to buy a new bag. What about you? Nick: I am going to buy a ruler and

some copybooks.

Bill: Let's go to the shop together!

Nick: OK.

Remember!

I am You are He / she is

going to

buy a new uniform. play a game. read a book.



Complete with the words from the boxes.

pen, books, eraser, four, a drink, my schoolbag, copybooks, sandwich, pencil-box, ruler, glue, fruit

am going to

is going to

This is my schoolbag. I am going to wear it on my back. I am going to put ... and ... in it. I ...





an ..., a ... and some I get hungry every day around 10 o'clock, so I to put a ... in my schoolbag. I usually like to have a This to be in Year ... at school. My teacher to meet us in room 24.



Talk to your friend. Use task 1 on page 15.



A: I am going to buy new jeans.

B: Go to the Clothes for You. They've got jeans there.



chocolate

schoolbag

hamburger

some books

a drink

vanilla cake

a red bag

a nice hat

copybooks



Listen and repeat.







pocket ['pokit]

badge [bædʒ]

uniform ['ju:nɪfɔ:m]



Listen and read.

A School Uniform

Mike Stones is an English schoolboy. He goes to school in London.

When he goes to school he wears a white shirt and a tie with the colours of his school. He wears a school jacket. His jacket is blue, the colour of his school. He has got the school badge on the pocket of his jacket. He has got his school badge on his cap, too.

Winter in England is not very cold. It does not snow much, but it often rains. Mike often wears a raincoat in winter.



Answer the questions.

- a) Where does Mike go to school?
- b) Does he wear a tie?
- c) What colour is his jacket? Why?
- d) What has he got on his pocket?
- e) Does it snow much in winter in England?
- f) What does Mike Stones often wear in winter?

FOR SCHOOL



Work in pairs.

Pupil A, speak about you classmate.Don't say his / her name.Pupil B, try to guess who he / she is.

- What is your classmate's name?
- Is he / she tall?




- What colour is his / her hair?
- Has he / she got long or short hair?
- What colour are his / her eyes?
- What is he / she wearing today?



5 😲

Look and describe the uniforms.





Design the uniform¹ for your school. Describe it.

 $^{^{1}}$ to design [dɪˈzɑɪn] the uniform — розробити зразок шкільної форми

1 Listen and say.



Kate: I am going to study Art. It's my favourite subject.

Vicky: Why do you like Art so much?

Kate: I like painting and making things with my hands.

Vicky: Are you going to study German?

Kate: No I am not. I am going to study French this year.



Ask and answer.



A: Are you going to study...?

B: Yes, I am. / No, I am not. I am going to study ..., ... and ... this year.













I am going to study Art next year.

I am not going to study German.

What are you going to study next year?

Melany is going to take Computer Science.

She is not going to take Art.

Is your brother going to take Computer Sciences, too?

What is he going to take?

3 🕠

Choose and say.

- 1 What subjects (are / is) you going to take?
- 2 (Is / are) your sister going to study Music at school?
- 3 Dan (are going to / is going to) play football tomorrow.
- 4 What time (am / is) it going to start?
- 5 My friends (are going to / is going to) move to a new school next year.
- 6 What (are / am) you going to buy?
- 7 Liz (are / is) not going to play dolls.
- 8 What uniform (is / are) Tom going to choose?



Listen and read.

after ['ɑ:ftə] Autumn comes after summer.
February comes after January. What lesson comes after Maths today?

before [bɪ'fɔ:] February comes before March.

Autumn comes before winter. What day is before Tuesday? — Monday is.

class [kla:s] classes, in class, after classes, before classes. Do you speak English in class? I don't play before classes.

5 Look at your timetable for today and answer.






- What lesson comes after Maths?
- What lesson have you got before Reading?
- What lesson is before Maths?
- What lesson is after Reading?



Listen, then say if the sentences are true or false.

- 1 Ann has got Reading on Mondays.
- 2 Sam has got Maths on Wednesdays.
- 3 Jane's favourite lesson is Maths.
- 4 Jane likes writing and reading.
- 5 Jim likes Sports.





- a) She likes painting pictures.
- b) He likes doing sums.
- c) He likes reading English books.
- d) She likes reading about animals.
- e) She likes doing projects on her computer.



Ask and answer.



A: Do you ... (read stories) in Maths?

B: Yes, I do. / No, I don't.

A: What do you do in Art?

B: I ...



Music, History, Science, Ukrainian, French, Computer Sciences, English, Reading, Sports



Work in pairs. Do the interview.

- 1 What's your favourite day of the week?
- 2 What time do you go to school?
- 3 What time do you usually get up on that day?
- 4 How many lessons have you got?
- 5 What is your favourite lesson?
- 6 What do you usually do in this lesson?



Tell your classmates what you usually do:

- before classes;
- in class;
- after classes.



Write about your favourite day.

... is my favourite day. I usually ... on that day. I get up ... I like ...
After classes ...

FOR SCHOOL



Listen and read.

a test [test] to have a test. We've got a test on English. Schoolchildren are having a test on Nature Study now. What are you going to do after the test? How many tests have you got this week?



Listen and say.

Vicky: What are you going to do on Thursday?

Bill: I don't know. Why?

Vicky: We are going to have a test on Maths on Friday.
Can you help me to get ready?

Bill: Of course, I can. When will we meet?

Vicky: Can we meet after the lessons on Thursday?

Bill: OK. We'll meet at 2 o'clock. See you.

Vicky: Thanks a lot. Bye-Bye!

We do sums in Maths.

We have a test on Maths.

at | four o'clock night the lesson



Remember!

Remember!

the evening / the morning / the afternoon summer / autumn / September / May



on Tuesday

Monday morning / Saturday evening

3

Ask and answer in pairs.

- 1 What is Vicky going to have on Thursday?
- 2 Is Bill going to help Vicky before the test?
- 3 What day is Bill going to help Vicky?
- 4 What time are they going to meet?



Talk to your classmate.



A: What are you going to do on / in / at ...?



B: I am going to ... And you?

A: Well, I am going to ...



Fill in 'at', 'on', 'in', 'after' or 'before'.

- a) Sam gets up ... eight o'clock in the morning.
- b) They clean their teeth ... the morning.
- c) They play football ... classes.
- e) Yesterday we had a test ... Ukrainian.
- f) I never play with my friends ... classes.



Listen and read.

PRIMARY¹ SCHOOLS IN ENGLAND

In England schools have got names, not numbers. For example, schools have got names like Graveney² School or Gedar Grove³ School.

Primary schools teach children from 5 to 11 years old. The school year begins in September. Classes usually begin at nine. Pupils have got a glass of milk or a glass of orange juice at eleven. At half past eleven or at one o'clock they usually have got lunch: meat, pudding or a cake and juice.

Pupils often sit on the carpet on the floor and listen to the teacher. Usually they have some pets in class: hamsters, rabbits, birds or fish. Teachers like to read or tell interesting stories. English pupils often play outdoors during breaks⁴.





Choose and say.

- In England schools have got ...
 - a) numbers
- b) names
- 2 The school year begins in ...
 - a) September b) August
- 3 English pupils usually have lunch ...
 - a) at home
- b) at school
- 4 During breaks they often ...

 - a) read books b) play games



Copy and complete.

- 1 English primary schools teach children from ...
- 2 Classes usually start ...
- 3 They usually have got lunch at ...
- 4 In classes pupils usually sit ...
- 5 Children like ...





Read and name:

- a) a thing pupils wear at school;
- b) a day of the week which comes after Monday;
- c) days of the week when pupils don't go to school;
- d) a lesson when pupils can run, jump and ski;
- e) a day of the week which is before Thursday;
- a lesson when pupils can make things.

Remember!

My friend

I get up late.

He **gets up** early.

I go to school.

He **goes** to school.

I wash my face.

He washes his face.

I **study** at school.

He **studies** at school.

I have lunch at 12.

He has lunch at 12.

I don't like Maths.

He doesn't like Sports.



Listen and read.

[s]

[z]

 $[_{1Z}]$

ma**k**e — makes

read — reads

watch — watches

work - works

go — goes

bru**sh** — brush**es**

wal**k** — walks

come — comes

wash — washes



Interview your friend. Tell about his / her school.

- 1 What school do you study at?
- 2 How many lessons a day have you got?
- 3 When do your lessons start?
- 4 How many breaks have you got every day?
- 5 Where do you have lunch?
- 6 Do you wear a school uniform?
- 7 What don't you like about your school?

Nick goes to the primary school. He has five lessons a day.

Remember!

What's the time?



It's a quarter ['kwɔ:tə] **to** two.



It's a quarter past five.



It's half past nine.

Match the clocks to the sentences.

It's half past ten.

It's a quarter past two.

It's a quarter past four.

It's a quarter to five.

It's half past twelve.

It's a quarter to three.

Listen and read. Draw the clocks in your copybook.



Vicky usually gets up at a quarter past 7.



Vicky usually has her breakfast at a quarter to 8.



Vicky's school starts at half past 8.



Vicky usually goes to bed at half past 9.

3 00

Copy and answer the questions.

- 1 What does Vicky do at a quarter to 8?
- 2 What time does Vicky go to bed?
- 3 When does Vicky's school start?
- 4 What does Vicky do at a quarter past 7?



Speak about your friend in class.



My friend's name is B.

He gets up at a quarter to 7.

He goes to school at ...

He has lunch at ...

B. does his homework at ...

At ... he ...

B. has dinner at ...

He usually goes to bed at ...

5

Write about your day.

I get up at a quarter past seven. I go to school at ...



1 ... listen, choose and say.



- 1 Dorian's favourite subjects are ...
 - a) Science and French
 - b) French and English
- 2 Mr Robinson is ...
 - a) very nice
 - b) very beautiful

- 3 Ann's favourite day at school is ...
 - a) Monday
- b) Friday
- 4 Her favourite subject is English because she likes ...
 - a) reading
 - b) the teacher

2 ... read, then match to make the sentences (page 33).

TIKI GOES TO SCHOOL

Tiki is eight. He is a little boy. He lives in Africa. Tiki goes to school. His school starts at 7 o'clock in the morning. There are 52 pupils in Tiki's class. The pupils play in the playground before classes. Some of them wear their school uniform: a white blouse or a shirt and a blue skirt and shorts in the



NOW YOU CAN

classroom. Others do not wear uniform because it is not comfortable when it is hot in the room.

Before classes they sing one or two songs. The pupils have classes five days a week. Every day they have five lessons. They study English, Maths, Nature Studies, PE, History, Music and Art. They have swimming, games and computer studies, too.

After classes Tiki plays football and then goes home. When he comes home, he has his lunch. He usually watches cartoons on TV before he does his homework.

1	Tiki's school starts		five days a week.
2	The school uniform is not		he watches
	comfortable		cartoons on TV
3	Pupils have classes		at 7 o'clock.
4	After classes the boys play		and then go home.
	football		when it is hot in the
5	Before he does his homework	ζ.	room.

3 🗸 ... speak about Tiki and his school.


- Where is Tiki from?
- How many pupils are there in his class?
- What do pupils usually do before classes?
- Do all pupils wear a uniform?
- What does Tiki study at school?
- Does he have lunch in their school canteen?

4 √ write	about your friend's day.
------------------	--------------------------





- a) Listen about the kids' favourite toys. and say if the statements are true or false.
- 1 Rosie's favourite toy is a doll.
- 2 Steve's favourite sport is football.
- 3 Dorian's favourite toy is a computer game.
- 4 Ann's favourite comic is *Tom and Jerry*.
- 5 Martin's favourite toy is a helicopter.
- b) Listen again and match the kids with their favourites.







Copy and fill in the table. Write about your favourites. Then ask two friends.

Name	Toy	Colour	Sport

- 1 What's your favourite toy?
- 2 What's your favourite colour?
- 3 What's your favourite sport?



Read and find out the kids' favourite games.

Sashko and Vanya are from Ukraine. Their favourite game is chess. Chess is a board game.





Arturo and Paula are from Italy. They like playing the computer game about SpongeBob.
SpongeBob is a cartoon hero. He lives in the sea. Arturo always wins the game.





Wanda is from the USA.
She loves skipping. Here's her favourite skipping chant:
Teddy bear, teddy bear,
touch your nose,
Teddy bear, teddy bear,
touch your toes.
Teddy bear, teddy bear,
touch the ground.
Teddy bear, teddy bear,
turn around.

Greg, Kim and Helen are from England. Their favourite game is *Snakes and Ladders*. *Snakes and Ladders* started from an old Indian board game. Players move their counters¹ up the ladders and down the snakes.





Ask and answer.



- 1 Who loves skipping?
- 2 Where does SpongeBob live?
- 3 Who plays chess?
- 4 What is Greg, Kim and Helen's favourite game?







Remember!

We like games. Our favourite game is chess.

They play computer games.

Their computer games are new.

we → our they → their

5

Fill in 'their' or 'our'.

- 1 My friends like sports. ... favourite sport is football.
- 2 We're in Year Four. ... teacher is a woman.
- 3 There are 36 pupils in Bill and Nick's classroom.
- 4 We go to Winding School. ... school is old.

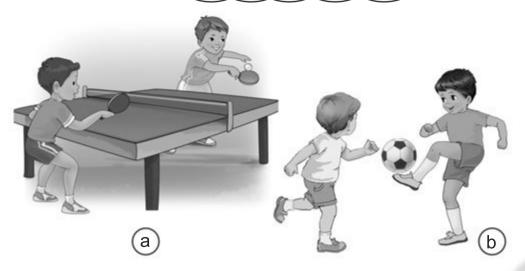
6 .

Look on pages 37-38 and say.


Look at the ... in picture ...


Their favourite game is ...













Work in a group of 3. Do the interview.

Mary: What are your names?

Tom: I am Tom.

Dan: And I am Dan.

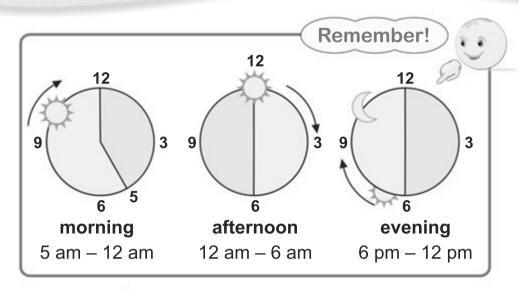
Mary: What are your hobbies?

Dan: We like sports and computer games.

Mary: What's your favourite computer game?

Tom: Our favourite computer game is SpongeBob.







Ask and answer.



- 1 What's your favourite part of the day?
- 2 What's the difference¹ between am and pm?



- 3 When do you usually listen to music: in the morning, in the afternoon or in the evening?
- 4 When do you usually play games?



- a) Listen and read. Then match the sentences (1-6) with the pictures on pages 40-41 (a-f).
- 1 I like evening best. Homework is done and I've got some time for my hobbies.
- 2 I play computer games or solve maths riddles.
- 3 I sometimes read comics.

¹a difference ['dɪfrəns] — різниця



4 I don't have time to watch TV, because I have swimming practice at 7 pm. 5 But every Saturday evening I borrow¹ a video from the video rental. 6 I watch comedies or action films with my parents at home. a

¹ to borrow ['bɒrəʊ] — позичати, брати на прокат







b) Listen again, read and check¹.

3 ...

a) Look at these words and say what they mean².

always

usually

often

sometimes

never

b) Complete the sentences about yourself.

I always ... in the morning.

I usually ... in the afternoon.

I often ... before school.

I sometimes ... after school.

I never ... in the evening.

Remember!

- Do you listen to music every afternoon?
 - Yes, I **do**.
- Do you play computer games in the morning?
 - No, I don't.

don't = do not

¹to check [tʃek] — перевіряти

²to mean [mi:n] — означати





Ask and answer in pairs.



- 1 Do you always have breakfast?
- 2 Do you wash your face in the morning?
- 3 Do you always wake up early?
- 4 Do you play computer games after school?
- 5 Do you sometimes forget your homework?
- 6 Do you sometimes help your mum in the kitchen?
- 7 Do you study every day?
- 8 Do you watch TV every day?



a) Read and say what sentences are true for you.

- 1 I play volleyball.
- 2 I don't like mornings.
- 3 I don't listen to rap.
- 4 I help in the kitchen.
- 5 I don't read books about magic.
- 6 I watch videos every Saturday.
- 7 I don't play computer games.
- 8 I like English.
- b) Listen to your classmates. Try to remember what they say.
- c) Complete the sentences with the names of your classmates. Who does / doesn't do these things?
 - 1 ... plays volleyball.
 - 2 ... doesn't like mornings.
 - 3 ... doesn't listen to rap music.

¹ to forget [fə'get] — забувати



- 4 ... helps in the kitchen.
- 5 ... doesn't read books about magic.
- 6 ... watches videos every Saturday.
- 7 ... doesn't play computer games.
- 8 ... likes English.



Listen and sing the rap.



Saturday is fun.
Saturday is great.
I'm never tired¹.
I get up very late².
Saturday, Saturday...

Saturday is super.
Saturday is cool.
I don't do my homework.
I don't go school.
Saturday, Saturday...



Saturday is perfect³. It's my favourite day. All I ever do Is watch TV and play. Saturday, Saturday...

to be tired ['taɪəd] — бути змученим perfect ['pɜːfəkt] — чудовий

³ late [leɪt] — пізно





a) Speak on what you do when you come home from school.

I always...

I sometimes...

I often...

I never...

- b) Listen to your classmates.
- c) Speak about one of your classmates.

Remember!

Does he like playing tennis?

Yes, he does.

Does she read books?

No, she doesn't.

does not = doesn't



Look at the chart, ask and answer in pairs.



Example:

A: Does Ron like hockey?

B: Yes, he does.

A: Does he like painting?

B: No, he doesn't.



name	likes	dislikes
Ron	hockey	painting
Tom & Bob	stamps	skating
Mary & Vira	books	riding bikes
Linda	dolls	cars
Paul	sledging	books



3 ...

a) Read and choose the correct word.

She always (does / makes) her homework.

She often (eats / drinks) some tea.

She sometimes (draws / reads) a book.

She never (watches / looks) TV.

He always reads (a comic / a story).

He often surfs (the Internet¹ / the book).

He sometimes plays (sledging / tennis).

He never feeds (flowers / the cat).

b) Listen again, repeat and mime.



Copy the table below. Ask and answer in pairs.

a) Mark your clasmate's answers in the table.

	Yes	No
1 Do you wake up early on Sunday?		
2 Do you have a big breakfast?		
3 Do you read books about magic?		
4 Do you watch films on TV?		
5 Do you do your homework after school?		
6 Do you visit your friends?		
7 Do you go to McDonald's?		
8 Do you play computer games every day?		

b) Write a report about your classmate.

Mark doesn't wake up early on Sunday. He has a big breakfast...

to surf [sɛ:f] the Internet — блукати в інтернеті





Match names of the clubs with the pictures.



- 1 chess club
- 2 karate club
- 3 fitness club
- 4 basketball club
- 5 computer club
- 6 table tennis club
- 7 yoga club
- 8 tennis club
- 9 drama club





















Listen and read.



My best friends are

Dorian and Kate. They
are in my class. Kate is
good at swimming. I like
swimming, too. Dorian is
good at computer games.



Mary



Bob

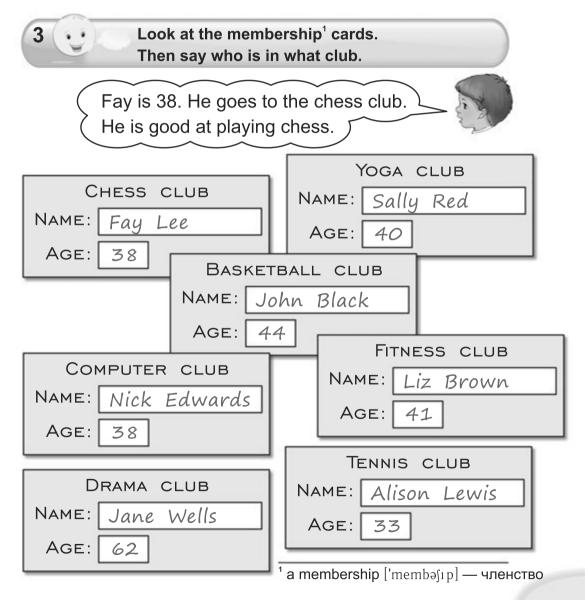
My best friends are Steve and Martin. They are in my class. They often play basketball. They are very good at basketball. They are often on their skateboards, too.





b) Say if the sentences are true or false.

- 1 Dorian and Kate are Bob's best friends.
- 2 Dorian is good at football.
- 3 Martin, Steve and Bob are in the same class.
- 4 They are good at swimming.
- 5 They are often on their skateboards.







- a) Copy the table and answer the questions about yourself¹.
- b) Find 3 friends and ask them questions below.

Are you good at?	Ме	Name	Name	Name
football				
basketball				
tennis				
swimming				
computer games				
dancing				

- Are you good at football?
- Are you good at basketball?
- Are you good at tennis?
- ✓ Yes, I am.
- No, I am not.
- c) Speak about your friends.

Example: Max and Dan are good at computer games. Phil is good at swimming.



Do the project 'My Family Hobbies'.

- 1 Write about you and your family.
- 2 Draw or stick a photo.
- 3 Make a poster.

This is me. My name is I'm ... (years old).
This is my mum / dad / etc. He / She is good at ...







a rollercoaster
['rəʊlə,kəustə]



ride a rollercoaster
[raid ə 'rəʊlə,kəʊstə]



a desert island ['dezət,aılənd]





Listen and say.



Bill: Hi, Nick. Come in, please. I took some photos last weekend. Look!

Nick: Where are you on this photo?

Bill: I am in the Magicland, I am driving a bumper car.

Nick: Is this Kate?

Bill: Yes, it is. She is riding a rollercoaster on this photo.

Nick: Who is this?

Bill: This is Tom. He is on a pirate ship. He is wearing a pirate costume here.

Nick: Wow!





Remember!

I **am** driv**ing** a bumper car. He **is** rid**ing** a bike. She **is** danc**ing** with a pirate. You **are** talking. We **are** watching TV. They **are** singing.





I'm singing, I'm singing,
Singing like a star.
I'm playing. I'm playing,
Playing the guitar.
I'm dancing. I'm dancing,
Dancing rock and roll.
I'm playing. I'm playing,
Playing basketball.
I'm clapping. I'm clapping,
Clapping, clap, clap, clap.
I'm snapping. I'm snapping,
Snapping: snap, snap, snap.





Listen and read.

IN MAGICLAND

Everybody is having a good time in *Magicland*. Some boys are riding a dinosaur. Two girls are driving a bumper car. Look at uncle Phil and Ronnie! They are riding a rollercoaster. It is so exciting! But Ronnie is not having fun at all! He looks so scared.

Look at Jessica! She is shaking hands¹ with Snow White. And Susan? She is taking a photo of them. Look at Greg and Luke! They are on a pirate ship. They are going to the desert island. There is a treasure² hidden there. And look at Elliot! He is in front of the horror house. He is talking to a ghost. Maybe the ghost is telling him a spooky³ story...



Look at the picture and find the people you read about. Make true sentences.

Uncle Phil and Ronnie Jessica Susan Greg and Luke Elliot Some boys Two girls	is isn't are aren't	taking photo going talking riding shaking hands driving
--	------------------------------	---

¹ to shake [ʃeɪk] hands — тиснути руку ³ spooky ['spu:kɪ] — моторошний ² a treasure ['treʒə] — скарб





Is he riding a bike now? Yes, he is.
Is she reading a book now? No, she isn't.
Are you watching a cartoon now? Yes, I am.
Are they going to school now? No, they aren't.
Are they going to the Magicland now? Yes, they are.

to the desert island.
on a rollercoaster.
of Jessica and Snow White.
with Snow White.
a bumper car.
a dinosaur.
to a ghost.







Ask and answer in pairs.



- 1 Are Uncle Phil and Ronnie riding a rollercoaster now?
- 2 Is Jessica shaking hands with Snow White now?
- 3 Is Susan drinking lemonade now?
- 4 Is Eliot singing with a witch¹ now?
- 5 Are Greg and Luke looking for the treasure now?



Read and play the mime game.

Imagine your class is in *Magicland*. You are a reporter. Copy each sentence below and write names of your classmates in each line. Read the sentences, your classmates should mime the action they hear.

- a) ... is eating an ice-cream.
- b) ... is dancing with a pirate.
- c) ... and ... are looking for the treasure.
- d) ... is drinking lemonade.
- e) ... and ... are singing with a witch.
- f) ... is driving a bumper car.
- g) ... and ... are riding a rollercoaster.
- h) ... is going to the desert island.
- i) ... is shaking hands with a ghost.
- j) ... and ... are riding dinosaurs.
- k) ... is taking photos.



Mary



¹a witch [wɪtʃ] — відьма





Listen and say.

Kate: Hello, guys! Are you playing Snakes and Ladders?

Vicky: Yes, we are. We're climbing up the ladders and moving down the snakes. It's a great game!

Kate: Can I play the game, too?

Bill: Not now, Kate. I'm clicking on the snake and... here we go!

Vicky: Are we walking in the park?

Bill: No, we are not. We are walking in the jungle!
Vicky, be careful!







Ask and answer in pairs.

- 1 Are Vicky and Bill playing Snakes and Ladders?
- 2 Are they moving down the ladders?
- 3 Is Kate watching TV?
- 4 Are Vicky and Bill walking in the park now?
- 5 Is Kate walking in the jungle?



Remember!

Am I walking in the jungle?

— Yes, I am.

— No, I am not.

I am not walking in the jungle now.

Is he / she playing

— Yes, he / she is.

computer game?

- No, he / she is not.

He / she isn't playing computer game now.

Are they playing football?

— Yes, they are.

- No, they aren't.

They are not playing football.

are not = aren't



Imagine you are on a desert island now.
Write out the true sentences into your copybook.

I'm watching TV.

I'm looking for the treasure.

I'm fishing.

I'm driving a bumper car.

I'm not watching TV.

I'm not looking for the treasure.

I'm not fishing.

I'm not driving a bumper car.



Play the mime game.



- Are you dancing?
- No, I am not.
- Are you skating?
- Yes, I am!



play in the snow, play tennis, listen to music, play a computer game, do sums, have breakfast, go to bed, do homework, ski





Listen and say.



Vicky: This is Vicky speaking.

Tom: Hi, Vicky.

Vicky: May I talk to Bill?

Tom: Sorry, he is busy. Vicky: What is he doing?

Tom: He is cleaning his room.

Vicky: Can I talk to Kate?

Tom: No, you can't. She is busy.

Vicky: What is she doing? Tom: She is making a cake. Come and see.

Remember!

What is Bill doing? — He is cleaning his room

What is Kate doing? — She is making a cake.

What are you doing? — I am watching TV.

What are they doing? — They are playing games.



Your classmates are on a desert island. Ask them what they are doing. Write down their answers.



A: What are you doing?

B: I am ...



sit under the palm tree, go to school, play computer games, swim. wear a pirate costume





Ask and answer in pairs.



A: What is he / she doing?

B: He / She is ...

A: What are they doing?

B: They are ...

A: What are you doing?

B: I am ...



















Talk to your classmate.



A: What are you doing?

B: I am ...

A: What is your mum / friend doing now?

B: He / She is ...

A: What are your classmates doing now?

B: They are ...



5 ...

Listen, sing and mime the song.


I am playing a team game.

I am watching my TV.

I am acting in a school show.

I am climbing a green tree.





Lots of things
I do and act,
Have and make,
Read and take...
So many things
I watch and see.
They are all
Good for me!





Listen and say.



Nick: Hi, Bill! What are you doing?

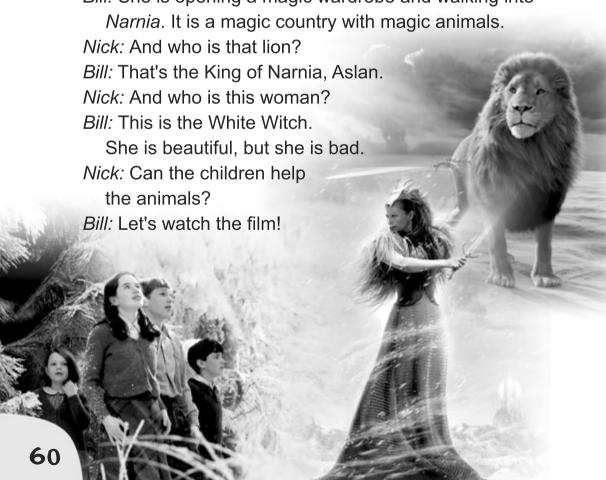
Bill: I'm watching a film about my favourite book.

Nick: What is it about?

Bill: It's about four children: Lucy, Edmund, Susan and Peter. They are brothers and sisters.

Nick: What is this girl doing?

Bill: She is opening a magic wardrobe and walking into Narnia. It is a magic country with magic animals.







Look, then ask and answer in pairs.

A: What film can you see on

B: We can see ...
and ... on

A: Where can you see them?

B: We can see ... at the ... Cinema.
We can see ...

Monday?
Tuesday?
Wednesday?
Thursday?
Friday?
Saturday?
Sunday?









Complete the rap below with the lines (a) - (e).

- Yes, she is Cindarella.
- (b) I am flying on the broom.
 - But what are they doing in a lorry?
- **d**) Is he a prince? **(e)** Are you looking for the treasure?



Are you a Witch? Are you flying on a broom? Yes. I am a witch.

Meet me in a spooky room.

Is she Cinderella? Is she running from the ball?

She is running from the ball.

She lost her shoe somewhere¹ in the hall.





Is he looking for the shoe?

Yes, he is a prince.

He is looking for the shoe.

Don't worry Cinderella, he will marry² you.

¹ somewhere ['sʌmwɛə] — десь ² to marry ['mærɪ] — одружуватися



Are you pirates?

Yes, we are pirates.

We are looking for the money, jewels¹ ...

What a pleasure — treasure!

Are they dwarfs? Are they reading a story? Yes, they are dwarfs. They are reading a story.





b) Listen to the rap above and check.



Ask and answer about the text in task 3.

Are she he we they

for pupil A

looking for the shoe?
flying on a broom?
looking for the
treasure?
reading a story?
running from the ball?



for pupil B

	1	
	she	am
Yes,	he	is
·	we	are
	they	

looking for the treasure. reading a story. flying an a broom. running from the ball. looking for the shoe.

¹ jewels ['dʒu:əlz] — коштовності

UNIT 2



1 V ... guess and say.

- 1 Stella is good at doing sums.
- 2 John and Rick are good at playing basketball.
- **3** Lilly is good at singing.
- **4** Tom is good at painting.

His / Her / Their favourite lesson is ...

Art, PT, Maths, Music

2 \(\times \) ... read and choose the correct word.

THE JUNGLE BOOK



I like reading. My favourite book is *Jungle* Book. It's about Mowgli. He is a (wolf / baby). He lives (on the farm / in the jungle). The (wolves / cows) love Mowgli.

Baloo is a brown (bear / horse). He is Mowgli's (father / teacher). Mowgli swims

and (climbs / listens to music) in the jungle.

Shere Khan is a (lion / tiger). He is very (angry / kind). But one day the (monkeys / crocodiles) take Mowgli away.

Where is Mowali?

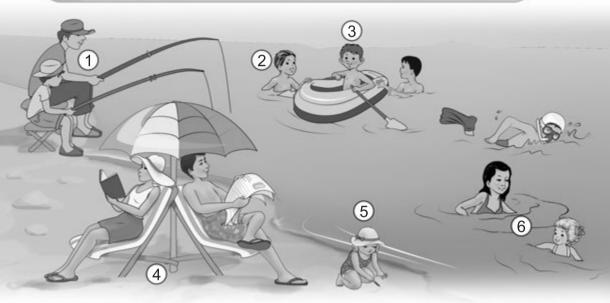
Read the book and find out1.



3 \(\square\) ... answer the questions.

- 1 You are at school. Are you riding a rollercoaster?
- 2 You and your friends are in the park. Are you sleeping?
- 3 You and your friends are in the desert. Are you riding a camel?
- 4 You are in the kitchen. Are you playing football?
- 5 You and your friends are in the sea. Are you swimming?





Greta and Nick Click.		Luke
Tracy		Luke's friends
Suzy and Suzy's mum	\bigcap	Colin and Pete

LET'S



Listen and repeat.









flour [flavə]

an apple pie [,æp(e)l'pai]

go shopping
[giqa]' 569]

a fridge [frid3]



Listen and say.



Bill: Hi, Vicky! You know, it will be Nick's birthday on Saturday.

Vicky: Oh, really? I have got an idea! I'll make an apple pie on his birthday. Will you help?

Bill: What shall I do?

Vicky: Come tomorrow and we'll see.



Vicky: Well, there is some butter. There are some apples. There is some flour. Oh, I need some eggs. Will you go shopping, Bill?

Bill: Of course, I will.

Vicky: Get some eggs and some milk, please.

CELEBRATE!

Remember!

l'II

He'll

She'll

go shopping tomorrow.

We'll

You'll

They'll

Shall I / we go to the party next Sunday?

Yes. I / we shall.

No. I / we shall not.

Will you / he / she / they go to the party next Sunday?

Yes, you / he / she / they will.

No, you / he / she / they will not.

they

I shall = |'||

they will = they'll

shall not = shan't

will not = won't



a) Make up questions.

Shall	you
	he
Will	she
	we

sing Christmas carols?
make New Year decorations?

write a letter?

make an apple pie?

go shopping?

get presents?



b) Ask and answer in pairs.

A: Will you go shopping?

B: Yes, I shall. / No, I shan't.







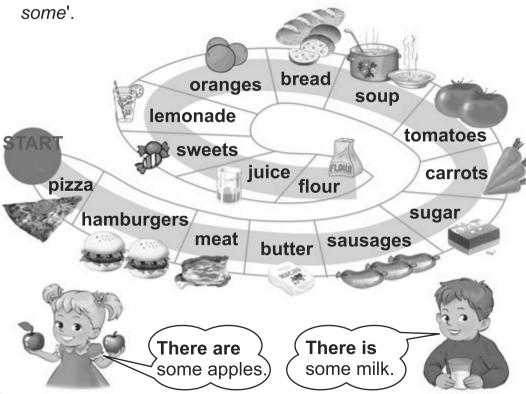
There **are some** eggs in the fridge. There **are some** bananas in the fridge. There **are some** oranges in the fridge.

There **is some** cheese in the fridge. There **is some** butter in the fridge. There **is some** milk in the fridge.



5 Play the game.

Help the children to choose 'There is some' or 'There are



CELEBRATE!



Listen and repeat.













a bar

a pack [pæk]

a bottle [bptl]

a jar [dʒα:]

a bag [bæg]

a carton ['ka:tn]



Listen and read.

a bar of chocolate

a pack of butter

a bottle of water

a jar of jam

a bag of flour

a carton of juice

3







There **is** some chocolate.



There is some butter.



There are 2 packs of butter.



There is some milk.



There is some jam.



There are 4 bottles of milk.



There are 2 jars of jam.





There is some flour.



There are 3 bags of flour.











There **is** some juice.

There are 5 cartons of juice.



Listen and say.

Shop assistant: Can I help you?

Bill: Yes, please. I need a pack of eggs.

Shop assistant: That's five pounds. Anything else?

Bill: Well, I need a bottle of milk, too.

Shop assistant: One pound and 50 pence.

Bill: Here you are.

Shop assistant: Here is your pack of eggs and

a bottle of milk.

Bill: Thank you.



CELEBRATE!



5

Read and role-play in pairs.

You are in a food shop. You've got a shopping list. Talk to your classmate. He / She is a shop assistant. Shopping List

- a bottle of juice
- a carton of milk
- a pack of tea
- a bag of potatoes
- a jar of tomatoes
- a bar of chocolate
- some sweets
- two lemons

A: Can I help you?

B: Yes, please. I need ...

A: That's... Anything else?

B: Well, I need...

A: ...

B: Here you are.

A: Here is your ...

B: Thank you.



¹ фунт стерлінгів *(грошова одиниця у Великій Британії)*





Listen and say.



Nick: How many balloons will we need? *Mother:* I think 10 balloons will be OK.

How many guests are going to come?

Nick: Well, Bill and Vicky...

Mother: How much juice will you need?

Nick: 2 litres.

Mother: Will you need some ice-cream?

Nick: Yes, please.

Mother: How much ice-cream will you need? Nick: Let me think... One kilo will be good.



Nick: I need some bananas.

Man: How many bananas do you need?

Nick: Five bananas, please. How much

are they?

Man: They are 50 p. Nick: Here you are.



Read and compare.

- How many eggs have you got?
- I've got ten eggs.
- How many apples have you got?
- I've got five apples.





— How much flour have you got?

I've got half a kilo of flour.



CELEBRATE!



Ask and answer in pairs.





bananas tomatoes lemonade sugar mushrooms popcorn butter cherries





I'll need

ten ... a litre. a kilo.





Listen and read.

money ['mʌnɪ] You need some money for shopping. I've got some money for presents. How much money do you need? – I need 20 pounds.

How much is it?

A: What a nice camera! How much is it?

B: It is £ 50.

A: And how much is this photo albumn?

B: It is £ 5 and 50 p.

How much are they?

A: I need five oranges, please. How much are they?

B: They are £ 2.





Play the game.

Make a shop in class.

- 1 Cut out the money from the Workbook.
- 2 Bring some toys, books and school things.
- 3 Stick on the prices.
- 4 Play shop in class.





Listen and sing the song.

Oranges, pears and apples...
How much are they?
Oranges, pears and apples ...
Are they cheap today?
Oranges, pears and apples...
Are ready today.
Six for sixty-six pence.
It's too much to pay.

Chorus:

What about bananas?
How much are they?
What about bananas?
Are they cheap¹ today?
You can have bananas.
They are cheap today.
You can have bananas.
It's not much to pay.

I want 12 bananas.
They are cheap today.
I want 12 bananas.
How much are they?
You'll have 12 bananas:
They are cheap today.
Twelve for 48 pence.
But who is to pay..?²

¹ cheap [tʃi:p] — дешевий

² But who is to pay? — Але хто заплатить?



Listen and repeat.







popcorn ['popko:n]



a cherry ['t(eri]



a mushroom ['mʌ(rum]



Listen and say.

Bill: I love birthday parties. I love eating birthday cake, sweets and biscuits.

Vicky: I love birthday cards and presents, too.

Nick's mother: Here's Nick's birthday cake. Look at the candles. You know, in my family we put an extra candle for good luck.

Nick: My mum's from Canada. In Canada parents put butter on their children's noses for good luck.

Bill: Ha-ha! I can't wait to see you with butter on your nose!





3 😲

Answer the questions.

- 1 Who loves birthday parties?
- 2 What does Nick's family do for good luck?
- 3 What do parents in Canada do for good luck?

4 . . Match the sentences with the pictures.



- 1 There are some biscuits, popcorn and a cake for the party.
- 2 There is a party on Thursday at seven o'clock.
- ☐ 3 Nick is ten years old today.
- 4 There are three children.

Remember! [s][z][1Z]sweets candles glasses cakes eggs oranges biscuits. sandwi**ches** balloo**ns** mushrooms packs boxes child - children

5 . Cr

Choose and find.

- 1 There are a / an / some candles on the cake.
- 2 There is **a / an / some** balloon in the picture.
- 3 There are a / an / some sweets on the table.
- 4 There is a / an / some apple on the plate.
- 5 There are a / an / some children at the party.

a c ake	an e gg	some balloons
a pizza	an orange	some candles
a s weet	an onion	but some popcorn
a cherry	an apple	some ice-cream
l i	''	





b) Ask and answer in pairs.



A: I need some balloons and a pizza.

B: How many / much ... do you need?

A: I need ...





Listen and repeat.



a mug [mʌg]



a bookmark
['bokma:k]



a teddy ['ted1]



a toy car ['tɔɪ kɑ:]



a postcard ['pəʊstkɑ:d]



a magnet ['mægnɪt]



a) Listen to the talk and name the presents.







b) Match sentences to the people.

WHO SAYS IT?





Shop assistant

Ann

Here you are.

How much is it?

Can I help you?

It's 50 p.

Can I have this mug, please?



Listen again and choose the correct answer.

- 1 Ann had a) £ 3.60 b) £ 5.60
- 2 The bookmark was a) 50 pence b) £ 50
- 3 The book was a) £ 5 b) £ 2
- 4 The teddy was a) £ 2 b) £ 3



Listen and say.

Kate: Good morning!

Shop assistant: Good morning.

Can I help you?

Kate: Can I have this postcard,

please? How much is it?

Shop assistant: It's 40 pence.

Kate: Thank you. Here you are.

Shop assistant: Thanks. Bye.

Kate: Bye.





Listen and say the rhyme.



¹ strange [streindʒ] — дивно

SHOPPING

A bear and a bunny Have much money. They go to the shop For carrots and honey.

When the bear and the bunny Ask for some carrots and honey, The man in the shop Says, "Where is your money?"

How strange¹ and funny!
They really have money —
And that's how they buy
Their carrots and honey.

1()()

Ask and answer in pairs.

— How many

days seasons months weeks

are there in a

year? season? month? week?

— There are ... in (a)

2 '

Look at the calendar, ask and answer.

Which month(s)

have got has got 30 days? 31 days? 28 days?

L			Ja	nua	ıry					Fe	brι	ıary	,				Ν	/lar	ch					- /	٩pr	il					- 1	Vlay	,					J	lun	е		
Γ	S M	И	Т	W	Т	F	S	S	M	Т	W	Т	F	S	S	N	1 T	W	Т	F	S	S	М	Т	W	Т	F	S	S	М	Т	W	Т	F	S	S	М	Т	W	Т	F	S
Γ				1	2	3	4							1	Г						1	Г		1	2	3	4	5	Г				1	2	3	1	2	3	4	5	6	7
ı	5	6	7	8	9	10	11	2	3	, 4	5	6	7	8	2		3 4	- 5	6	7	8	6	7	8	9	10	11	12	4	5	6	7	8	9	10	8	9	10	11	12	13	14
ı	12 1	3	14	15	16	17	18	9	10	11	12	13	14	15	9	10) 11	12	13	14	15	13	14	15	16	17	18	19	11	12	13	14	15	16	17	15	16	17	18	19	20	21
ı	19 2	0	21	22	23	24	25	16	17	18	19	20	21	22	16	17	7 18	19	20	21	22	20	21	22	23	24	25	26	18	19	20	21	22	23	24	22	23	24	25	26	27	28
1	26 2	7	28	29	30	31		23	24	25	26	27	28		23	24	1 25	26	27	28	29	27	28	29	30				25	26	27	28	29	30	31	29	30					
L								L							30	3	1					L							L													╝

L				iuiy				L			Au	gu	sτ				٠	sep	ten	npe	r				O	Cto	ber			L		IN	ov	em	bei	r				Dec	cem	ıpe	r	
	S N	Л	Т	W	Т	F	S	S	Λ	1	Т	W	Т	F	S	S	М	Т	W	Т	F	S	S	М	Т	W	Т	F	S	3	3	М	Т	W	Т	F	S	S	М	Т	W	Т	F	S
Γ			1	2	3	4	5	Г						1	2		1	2	3	4	5	6	Г			1	2	3	4	Г							1	Г	1	2	3	4	5	6
1	6	7	8	9	10	11	12	3	3 .	4	5	6	7	8	9	7	8	9	10	11	12	13	5	6	7	8	9	10	11		2	3	4	5	6	7	8	7	8	9	10	11	12	13
ŀ	3 1	4	15	16	17	18	19	10) 1	1 1	12	13	14	15	16	14	15	16	17	18	19	20	12	13	14	15	16	17	18	1	9 .	10	11	12	13	14	15	14	15	16	17	18	19	20
- 1:	20 2	1 :	22	23	24	25	26	17	1	8 1	9	20	21	22	23	21	22	23	24	25	26	27	19	20	21	22	23	24	25	1	6	17	18	19	20	21	22	21	22	23	24	25	26	27
	27 2	8	29	30	31			24	2	5 2	26	27	28	29	30	28	29	30				- 1	26	27	28	29	30	31		2	3 2	24 2	25	26	27	28	29	28	29	30	31			
L								31							Ш	L						╝	L							3	0						Ш	L						

Remember!

Ordinal Numbers (Порядкові числівники)

1st - the first

6th – the sixth

2nd - the second

7th – the seventh

3d – the third

8th – the eighth

4th – the forth

9th – the ninth

5th – the fifth

10th - the tenth





a) Read, then talk to your classmate.

23 December-20 January	21 January-19 February	20 February-20 March
You like asking questions and talking to people. You can help people. Favourite food: sandwiches	You like art. You can draw beautiful pictures. Favourite food: soup	You like school. You are clever and you are kind. You can help your friends with English. Favourite food: pizza
21 March-20 April	21 April-21 May	22 May-21 June
You like dancing. You can write stories. Favourite food: hamburgers	You like animals. You can help at a pet shop. Favourite food: vegetables	You like talking to your friends. You can tell funny stories. Favourite food: eggs
22 June-22 July	23 July-21 August	22 August-23 September
You like children. You can play games with them.	You like singing. You can write songs.	You like books. You are clever.
Favourite food: fish	Favourite food: pizza	You can help your friends. Favourite food: pizza
Favourite food: fish 24 September-23 October	Favourite food: pizza 24 October-22 November	



My birthday is on the 24th of October.

Look! It says you = like rice. Is that right?



b) Find and say.

- 1 Nick's birthday is on the 3d of December.
- 2 Bill's birthday is on the 22nd of March.
- 3 Vicky's birthday is on the 1st of July.
- 4 Kate's birthday is on the 15th of September.

Look! It says Nick likes





Ask and answer in pairs.



A: When is your birthday?

B: It is on the ... of ...

A: What can you do? (What do you like?)

B: ...

A: What is your favourite food?

B: ...





Ask and answer in pairs.

 21st - the twenty-first
 18th - eighteenth
 51st - ...

 22nd - ...
 16th - ...
 90th - ...

 23d - ...
 35th - ...
 82nd - ...

 24th - the twenty-forth
 47th - ...
 100th - ...

1 . . Read and mat

Read and match. (There is an extra picture here.)

A birthday is a special¹ day for a person. It is a personal holiday, but people like to be with their friends and their family on this day. That's why they make up birthday parties.



"Happy birthday and many happy returns of the day!" Englishmen usually say to a man or woman on this day. Friends write greetings on birthday cards and give presents.



At a birthday party there is always a cake with candles on the table. If you want to know how old the person is, count the candles or read the number!





¹ special [ˈspeʃl] – особливий

² Many happy returns [rɪ'tɜ:nz] of the day! – Бажаю багато щасливих днів!

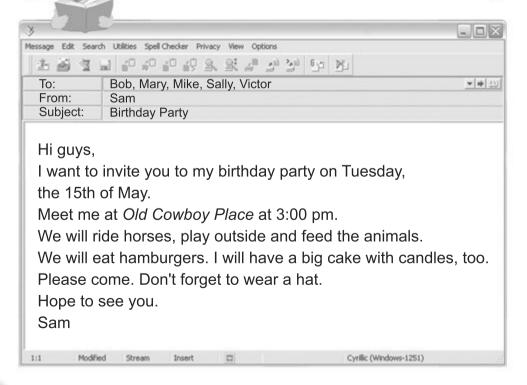


2 Choose the correct words.

- 1 A birthday is a ... day for a person.
 - a) personal
- b) happy
- c) special
- 2 "Happy birthday and many ...!" they say.
 - a) happy days b) happy returns of the day c) nice presents
- 3 Friends write ... on birthday cards.
 - a) rhymes
- b) stories
- c) greetings
- 4 Count the ... and you will know how old the person is.
 - a) balloons
- b) candles on the cake c) birthday

presents

Read, then ask and answer in pairs (see page 87).







- **b** When will the birthday party be?
- c What will his friends do?
- **d** What will they eat?
- e What will they wear?





Speak about your birthday family traditions.

My family puts a lot of presents near my bed.


We invite many guests.



We always eat special food.

We always have a beautiful birthday cake.

Look and write the invitation for your birthday party.







Listen, point and repeat.

Easter ['i:stə]

Mother's Day

['mʌðəz deɪ]



St. Nicholas Day

[sənt 'nıkələs dei]

Christmas Day

[ˈkrɪsməs deɪ]

St. Valentine's Day

['vælən.taınz deı]

New Year [,nju:'js:]



Match, then ask and answer in pairs.

St. Nicholas Day a rock b December, 19

New Year

Mother's Day

St. Valentine's Day

Christmas Day

Victory Day

- c April (or May)
- d January, 7 (or December, 25)
- e May, 9
- f January, 1
- g March, 8



When is St. Nicholas Day?

It is on the 19th of December.



Listen and read.

holiday ['hplidi] Christmas is Ann's favourite holiday. St. Valentine's Day is Vicky's favourite holiday. What is your favourite holiday?

romantic [rəʊˈmæntɪk] a romantic music, a romantic girl. St. Valentine's Day is a romantic holiday.

celebrate ['seləbreɪt] We celebrate New Year on the 1st of January. How do you celebrate Christmas? – We sing carols and dance around the Christmas Tree.



Listen and say.

Vicky: My favourite holiday is St. Valentine's Day. We celebrate it on the 14th of February.

Teacher: Why do you like it? Vicky: It is very romantic.





Bill: My friend's favourite holiday is St. Nicholas Day.

Teacher: When is it?

Bill: It is on the 19th of

December in Ukraine.



My friend Taras is Ukrainian.

Teacher: Why does he like this holiday?

Bill: He likes getting presents on this day. He says St. Nicholas comes at night. He puts presents under their pillows. My friend always finds presents under his pillow the next morning!



Ask and answer in pairs.

A: What is your favourite holiday?

B: ...

A: When do you celebrate it?

B: ...

A: Why do you like it?

B: ...



a) Copy and complete the chart.

Name	Favourite holiday	Celebrate(s) on	Likes
Ann	New Year	1st January	New Year party, presents
Ме			
My friend			

b) Speak about your and your friends' favourite holidays.

... is my favourite holiday. We celebrate it on ... of ... I like it because ...

My friend's favourite holiday is ... We ... He likes ...



Listen and sing the song.

水米

Oh, St. Nicholas, come and see
How good children we can be.
Bring us presents for we will be glad.
So, let's go early¹ to bed!

We're nice and polite – Visit our house at night.
Our pillows are waiting for gifts².
We are good and well-bred³ kids!



¹ early ['3:l1] = not late

² a gift [gift] = a present

³ well-bred [,wel'bred] - вихований





Listen and repeat.



a stocking ['stpkin]



a fireplace ['fa(i)əpleɪs]



a list



Listen and read.

hang [hæŋ] – I usually hang Christmas toys on my Christmas tree. British children hang their stockings above the fireplace.

tradition [trəˈdɪʃn] – a good tradition, an old tradition, English traditions, Ukrainian traditions. My family has got an interesting tradition.



THE NIGHT BEFORE CHRISTMAS

The night before Christmas English children hang their stockings above the fireplace. This is a tradition. They think that Santa Claus comes at night. He has got a big bag with Christmas presents. He puts the presents into the kids' stockings. Children like to write letters to Santa Claus before Christmas. They tell him what presents they like.



Choose and complete. Write the sentences in your copybook.

- 1 English children hang their stockings ...
- a) on the door
- b) above the fireplace
- c) on the bed
- 2 Santa Claus has got ...
- a) a Christmas tree
- b) a big bag
- c) a big stocking
- 3 Santa Claus puts presents ...
- a) into the cupboard
- b) under the pillow
- c) into the stocking
- 4 ...like to write letters to Santa Claus.
- a) Parents
- b) Children
- c) Pets
- a) presents they like
- b) traditions they like
- c) holidays they like

5 They tell him what...

Listen and sing the song.

Bells are ringing, Children are singing, All is merry and bright. Hang your stockings And say your prayers 'Cause¹ Santa Claus is coming tonight.

He is making a list, And checking it twice. He wants to find out Who is naughty² And who is nice.


неслухняний

^{&#}x27;cause ['kɔːz] = because ²naughty ['nə:tı] –

UNIT 3



1 \(\tau_{\text{...describe the picture.}} \)



2 V ...fill in 'much' or 'many'.

- 1 There are ... glasses of lemonade on the table.
- 2 How ... is this teddy?
- 3 I haven't got ... money.
- 4 There are ... carrots in the bag.
- 5 How ... friends have you got?
- 6 There is ... ice-cream in the fridge.

3 \(\square\)...read and answer the questions.



- 1 Where is the pizza shop?
- 2 What can you have on your pizza?
- 3 What is the special this month?

4 \ldots...have a talk.

A: Can I help you?

B: Yes, please. Can I have a pizza with ... ?
A large (small, medium, extra large) pizza.

B: OK. That's ... pounds.

B: ...

A: Here is your ... and free orange juice.

B: ...

UNIT 3



5 V ... complete and speak about you and your friend.

Name	Birthday	Favourite food	Extra
Ann	7th August	pizza	likes singing
Me			
My friend			

6 √ ... match and say.

- 1 St. Nicholas visits...
- 2 English children find their presents...
- 3 Santa Claus brings presents to...
- 4 Ukrainian children find their presents...
- 5 Ukrainian children write letters to...
- 6 English children write letters to...

- a) in their stockings, above the fireplace.
- b) English children.
- c) under the pillows.
- d) Santa Claus.
- e) Ukrainian children.
- f) St. Nicholas.

7 \(\square\) ... read the text, then complete the sentences.

New Year In Ukraine

The Ukrainians celebrate New Year in January. In December they will send greeting cards to their relatives and friends. They will wish them 'Happy New Year!'. They will make New Year decorations and have the New Year parties.

Father Frost will bring presents and put them under the New Year Tree. The children will sing songs and dance around the Tree.





- 1 We celebrate New Year in ...
 - a) December b) January c) February
- 2 We will write ... to our friends and relatives.
 - a) letters b) exercises c) cards
- 3 We will make
 - a) flowers b) decorations c) bookmarks
- 4 ... will give presents to Ukrainian children.
 - a) Santa Claus b) the Queen c) Father Frost¹
- 5 Children will sing songs and dance around the ...
 - a) table b) New Year Tree c) Father Frost

¹Father Frost — Дід Мороз

THE WORLD



Listen and repeat.



It is wet.



It is foggy.



It is muddy.



It is frosty.



a leaf



leaves [li:vz]



Complete the sentences with the words from task 1 and from the box.

In winter it is usually ... and ... In spring it is usually ... and ... In summer it is usually ... and ... In autumn it is usually ... and ...

cool, warm, hot, cold, windy, snowy, rainy, cloudy



a) Read and match.

There are a lot of flowers
There are a lot of yellow leaves
There is much snow
There is green grass

in

winter.
spring.
summer.

OF NATURE

b) Say about your favourite season.



My favourite season is ... \(\)
I like ... because there is / are ...



a) Look and say.



I like ... because there is / are ...

I don't like ... because it is usually ... in ...



b) Talk to your classmate.



A: Look! The trees are ... and ...

B: Yes, the sky is ...

A: There are ... clouds in the sky.

B: It is usually ... in ...





Listen and say the chant.

Orange, red, yellow and brown,
Autumn leaves are falling down.
Look at clouds in the sky:
They are grey and black... and white.

THE WORLD



Listen and read.

It was warm in September.
The sky was blue.
There were white clouds in the sky.
I went to school in September.



October



It was cool in October.
It was windy.

The trees were yellow, orange and brown.

It was beautiful.

It is cold in November.
It is wet and muddy.
There are grey clouds in the sky.
I don't like rainy days.





OF NATURE

2

Choose and complete.

- 1 The sky was blue in ...
- 2 The trees were yellow and brown in ...
- 3 There were grey clouds in ...
- 4 There were white clouds in ...
- 5 There were rainy days in ...
- 6 It was windy in ...
- 7 It was wet and muddy in ...
- 8 It was warm in ...
- 9 It was beautiful in ...

September, October, November



Look at the pictures. Work in pairs. Speak about the weather yesterday.



A: What was the weather like in London yesterday?

B: The weather was ... in London yesterday.
The sky was ...
There were ...
It was ... in London yesterday.





London ['lʌndən]



Rome [rəʊm]



Paris ['pæris]



Kyiv [ˈkɪjɪv]



Listen and say the rhyme.



Look at that little tree! "Hello, spring!" it says to me.



"It is very hot," says the tree. "You can sit under me."



"Autumn has come," says the tree.

"My leaves are yellow. Look at me."



"My branches1 are white, " says the tree.

"Can you make a snowman to keep me a company?2"

¹ a branch [brɑ:ntʃ] гілка ² to keep somebody a company – підтримати компанію

OF NATURE



Listen and repeat.



ski [ski:]



skate [ske₁t]



play snowballs [plei 'snəobo:ls]



make a snowman [meik a 'snəomæn]



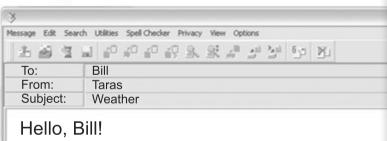
sledge [sled3]



snowflakes ['snəofleiks]



Listen and read.



Winter came to Ukraine yesterday!
I looked through the window in the morning.
I saw a beautiful picture outdoors. It was snowy.

The ground was white, the trees were white.

Even windows had beautiful snowflakes outside.



My friends and I made a funny snowman in front of the house.

We played snowballs after school, too.

We are going to sledge and ski in the park next weekend.

What is the weather like in London? Is there much snow?

Best wishes to you!

Cyrillic (Windows-1251)



Listen again and complete the sentences.

- **b** Taras wrote ...
- **c** He looked through ... with his friends.
- d He saw ...
- **a** Winter came ... **e** Windows had ...
 - **f** He made ... and played ...
 - **g** They are going to ...



Listen and sing the song.

We are happy boys and girls!

We can play together:

Make a snowman, play snowballs

In cold snowy weather.

Refrain:

Sing a song of winter.

Come out and play!

Dance around a snowman -

Be happy all day!



OF NATURE

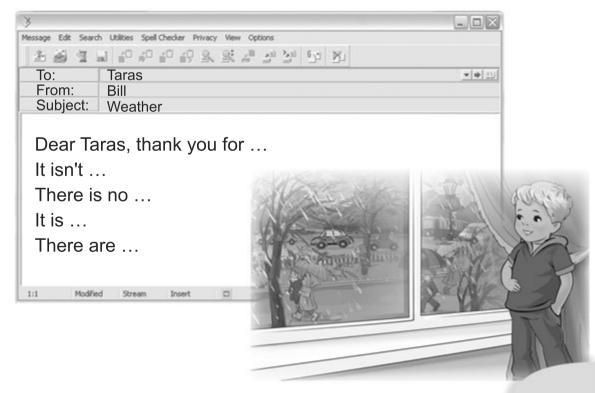
Remember!

- + I / you / he / she / we / they played football yesterday.
- I / you / he / she / we / they did not play football last Saturday.
- ? Did I / you / he / she / we / they play football last month?
 - Yes, I / you / he / she / we / they did.
 - No, I / you / he / she / we / they did not.

did not = didn't



Look at the picture and help Bill to answer his friend's e-mail.



THE WORLD



Listen and say.

Bill: Wow! It's colder in Ukraine!

Kate: What did you say?

Bill: I said it's colder in Ukraine.

But the weather is sunnier. Look, Taras wrote it was snowing

yesterday in Kyiv.

Kate: Wow! It's nicer than in London.

There is so much snow! I like sledging and skiing in snowy weather! I dream I'll make a snowman one day...

Bill: ...and I'll play snowballs with Nick and Vicky.

say – said [sed] **write – wrote** [rəʊt]



cold | colder than

It's nicer than in London.

It's hotter in summer than in spring.

It's sunnier in Ukraine than in England.

Remember!

OF NATURE

2 ...

Read and choose.

- 1 It's (warmer / colder) in spring than in winter.
- 2 It's (warmer / colder) in Ukraine than in England.
- 3 It's (nicer / wetter) in England than in Ukraine.
- 4 It's (sunnier / cloudier) in July than in April.
- 5 January is (shorter / longer) than February.
- 6 The sea is (warmer / colder) in summer than in spring.

3

a) Copy and complete the table.

 warm – <u>warmer</u>
 ... - sunnier

 short - ...
 wet - ...

 ... nicer
 ... - hotter

 cold - ...
 big - ...

- b) Use the words from task (a) and complete the sentences.
- 1 In August it's ... than in May.
- 2 In autumn it's ... than in summer.
- 3 Kyiv is ... than Rivne.
- 4 Nights are ... in December than in June.
- 5 Which month is ...? February or March?
- 6 Winter is ... in Ukraine than in England.
- 7 I like snowy weather. It is ... than rainy weather.
- 8 It's ... in spring than in autumn.

THE WORLD



Talk to your classmate.



A: What is your favourite season?

B: I like ... It is ...er than in ... I can ... and ...





A: What season don't you like?

B: I don't like ...

A: Why?

B: It is ...er and ...er in ... than in ...





Listen and sing the song.

"It's nicer in spring," – The Easter bells ring. We can enjoy sunny days!





"The grass is greener!" Let's listen to singers – The birds who tell me this.

The days are longer.
The sun is stronger.
Spring has come, oh, God!





Let's dance together In warmer weather.
We say our thanks to Lord!


OF NATURE



Listen and repeat.



the Earth [3:⊖]



an ocean ['əʊʃn]



a desert



a tropical forest ['trəppikl 'fprist]



Listen and read.

dry [drai] The ground is dry because it doesn't rain here.

Put on your raincoat and take an umbrella to stay dry.

a plant [pla:nt] Flowers and trees are plants. I like growing plants. There are some beautiful plants in my granny's garden. I have to water plants in dry weather in summer.



Listen and say.

Vicky: What are you reading, Nick?

Nick: The book about different places on Earth.

THE WORLD

Bill: What places?

Nick: The coldest, the driest...

Vicky: Oh, really? What is the driest place on Earth?

Nick: A desert, of course.

Bill: I saw a film about the Sahara. It's in Africa. And it is

the largest desert in the world!

Vicky: What is this on the picture?

Nick: It is a tropical forest. It is often called rainforest.

Vicky: Oh, there are so many interesting plants in it!



Remember!

cold | the coldest

The Sahara is **the** larg**est** desert in the world.

Winter is **the** cold**est** season of the year.

The Dnieper is **the** bigg**est** river in Ukraine.

large → the largest cold → the coldest big → the biggest

OF NATURE



Choose and write.

- 1 Summer is (warmest / the warmest) season.
- 2 My favourite (desert / dessert) is fruit cake.
- 3 It is often very hot in the (desert / dessert).
- 4 Deserts are (drier / the driest) places on Earth.
- 5 Oceans are (the largest / larger) places of water.
- 6 Autumn is (wetter / the wettest) season.
- 7 A giraffe is (taller / the tallest) than an elephant.



Make up true sentences about Ukraine. Use the words below.

the biggest river, the highest mountain, the shortest month, the sunniest season, the happiest holiday

Example: the largest city. *Kyiv is the largest city in Ukraine*.



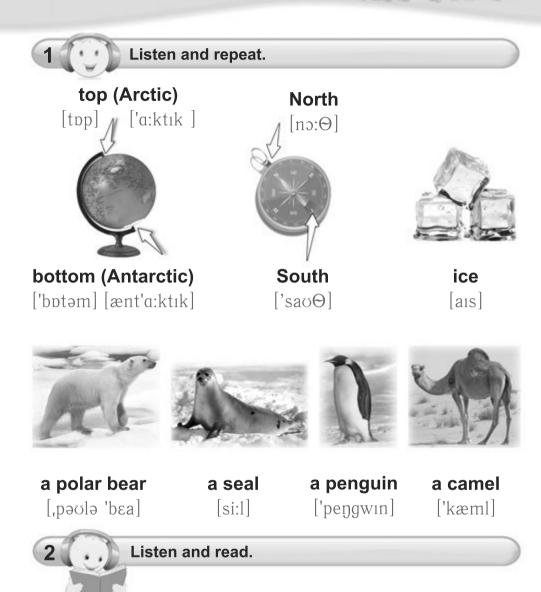
Complete the sentences.

- a Nick reads a book about ...
- b The driest place on Earth is ...
- c The Sahara desert is ...
- d Tropical forests are often called ...
- e There are many interesting ...





THE WORLD



land [lænd] Ukraine is a land with wonderful fields and mountains, green trees, blue lakes and rivers. There are many beautiful lands on Earth!

destroy [dɪ'strɔɪ] Strong winds destroyed the house: we have to build a new one. Dry windy weather destroyed some plants in our garden.

OF NATURE

3 . . . a

a) Match the texts to the pictures.

- 1) They are the driest places on Earth. It usually doesn't rain there. The Sahara is like an ocean of sand. To travel in the desert you need "the ship of the desert" or the camel. The camel can travel in the desert for ten days without food or water. After that it gets very hungry and only eats and drinks for days.
- 2 The biggest rainforests are in South America. The rainforest is a hot and wet place. It often rains there. There are many tall trees and different plants in the rainforest. There are a lot of animals there because there is a lot of food for them.



Every year these forests are becoming smaller and smaller because people cut down² trees to sell wood or make new farms and roads³. When people destroy the forest they also destroy many plants and animal homes.

(3) The top and the bottom of the world are the coldest places on Earth. They are lands of ice and snow. But some animals live there. The Arctic is home to polar bears and they love its frosty, windy weather. Winter is the happiest time for



the bears because that is the time when they catch seals. For penguins the Antarctic is the nicest place in the world.

¹ without [wɪð'aʊt] – без

³ a road [rəʊd] – дорога

² to cut down – вирубати

b) Make up true sentences.

There are a lot of animals in the rainforest Rainforests are becoming	because	people destroy them. that is the time when
smaller		they catch seals.
Winter is the happiest time		there is a lot of food
for polar bears		for them.



Choose 'a', 'b' or 'c' to complete the sentences.

- 1 The desert is like ...
 - a) a ship of the desert b) an ocean of sand c) a bottom of the world
- 2 The camel can travel in ... for ten days without food and water.
 - a) the Arctic
- b) the tropical forest c) the desert
- 3 There are many ... in the rainforest.
 - a) penguins and seals b) different plants c) farms and roads
- 4 The top and the bottom of the world are the ... places on Earth.
 - a) driest
- b) coldest

- c) wettest
- 5 For penguins ... is the nicest place in the world.
 - a) South America b) Africa c) the Antarctic
- 6 Polar bears and seals live ... of the world that is called the Arctic.
 - a) on the bottom b) on the top c) in the driest place

OF NATURE



Use words from task 3 instead of 'It' or 'They'.

- 1 They are the driest places on Earth.
- 2 It is the largest desert in the world.
- 3 It is the continent which has the biggest tropical forests.
- 4 They are the coldest places on Earth.
- 5 It is the happiest season for polar bears.
- 6 It is the nicest place in the world for penguins.



Make questions to the sentences in task 5. Ask and answer in pairs.



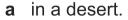
- A: What are the driest places on Earth?
- B: The deserts are. They are the driest places on Earth.

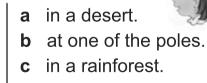




Work in groups. Read, think and have a talk.












- What is the weather like? What are you wearing?
- What do you see? What do you hear?
- What do you need to stay alive¹ in this place?

¹ to stay alive [to ster ə'larv] – залишитись живим





Listen and read.

- comfortable ['kʌmftəbəl] a comfortable armchair, in a comfortable car. I like sitting on a comfortable sofa. They have got a comfortable house.
- **easy** ['i:z1] easy task. Can you help me to do this task? Of course, I can. It is easy.
- **difficult** ['dɪfɪkʌlt] It is not easy = It is difficult. It is a difficult work I cannot do it well. I am not good at Maths it is difficult for me.
- dangerous ['deɪndʒərəs] a dangerous animal, a dangerous place. Lion is a dangerous animal. I am afraid of big dogs. They can be dangerous.

OF NATURE



Listen and say.

Mother: Nick, we are going to aunt Lisa and uncle Fred this weekend. They invited us to visit their farmhouse.

Nick: A farmhouse? Do they live in the country?

Mother: Well, they bought a farm and moved to the country.

Nick: When did they buy it?

Mother: Last year they bought an old farmhouse. It was ugly and had a bad roof. They made a new roof, painted the walls and changed many things on the farm.

Nick: Do they have any animals

there?

Mother: Of course, they do.

Nick: Oh, it's interesting!





Match the opposites, then complete the sentences.

old, dirty, ugly, difficult, angry, boring, sad, cold

easy, interesting, new, happy, clean, warm, beautiful, kind

Example: The house was old. – *It is new now*.

The floor was dirty. -

It is ... now.

The work was difficult. – ...

My teacher was angry. - ...

The lesson was boring. – ...

My friend was sad

yesterday. - ...

It was a cold day. - ...



Listen and sing the song.

OLD McDONALD

Old McDonald had a farm, E-I-E-I-O
And on his farm he had some cows, E-I-E-I-O
With a moo-moo here and a moo-moo there
Here a moo, there a moo, everywhere a moo-moo
Old McDonald had a farm, E-I-E-I-O.

Old McDonald had a farm, E-I-E-I-O

And on his farm he had some ducks, E-I-E-I-O

With a quack-quack here and a quack-quack there

Here a quack, there a quack, everywhere a quack-quack

Old McDonald had a farm, E-I-E-I-O.

Old McDonald had a farm, E-I-E-I-O
And on his farm he had some pigs, E-I-E-I-O
With an oink-oink here and an oink-oink there
Here an oink, there an oink, everywhere an oink-oink
Old McDonald had a farm E-I-E-I-O.

Old McDonald had a farm, E-I-E-I-O
And on his farm he had some chicks, E-I-E-I-O
With a chick-chick here and a chick-chick there
Here a chick, there a chick, everywhere a chick-chick
Old McDonald had a farm, E-I-E-I-O.

OF NATURE



Listen and repeat.







drive a car







thin



Listen and read. Find out what changed on the farm.

UNCLE FRED'S FARM

The farmhouse is painted and it looks nicer. The flowers are more beautiful. The tractor is more useful. Farmer Fred drives it and works in the fields. In the vegetable garden there are lots of vegetables. Fred's wife Lisa cooks them for dinner. The cows are cleaner. They are happier and give a lot of milk. Fred sells it and he also makes cheese. The dog's life is better and more interesting. He plays with Fred's son Tim. He eats better food. He's not so thin any more. He is fatter.

The chicken house has a new roof and it is more comfortable. The chickens are warmer and they aren't afraid



of the fox any more. They give more eggs so that farmer Fred and his family can have fresh eggs for breakfast in the morning. There is a big cat on the farm now and the mice are afraid. Life is also worse for the fox. He is not so fat and he is hungry. He doesn't have chicken for dinner any more.

Remember!

beautiful

more beautiful than

The flowers are more beautiful than before.

The dog eats better food.

Life is worse for the fox.

good → better bad → worse



Complete as in the example.

- 1 The house looks *nicer* (nice).
- 2. The cows are ... (clean).
- 3 The garden is ... (beautiful).
- 4 The roof is ... (new).

- 5 The farmhouse is ... (comfortable).
- 6 The tractor is ... (useful).
- 7 Life is ... for the fox (bad).
- 8 The dog's life is ... (good).



Read the text again and fill in the words.

THE HAPPY FARM

- 1 The is more comfortable.
- 2 The ... are more beautiful.
- 3 The ... of the mice is more dangerous and difficult.
- 4 The ... are cleaner and happier.

OF NATURE

- 5 The ... is more useful now.
- 6 The ... is nicer. It's painted and has got a new roof.
- 7 ... is worse for the fox. He is thinner than before.
- 8 The dog's ... is better now. He is fatter than before.



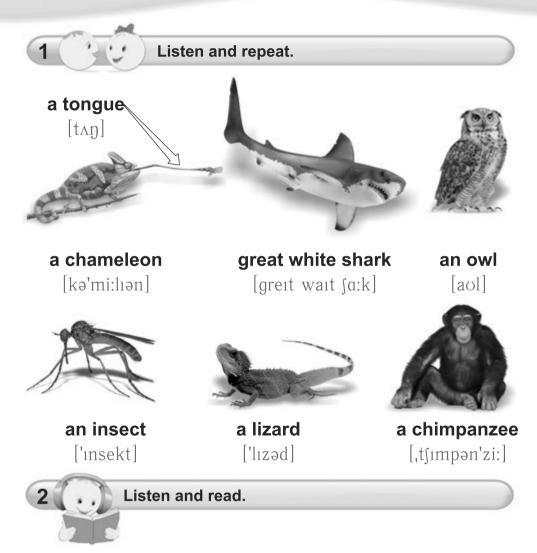
Choose and read.

- 1 The new farm is (*more beautiful / uglier*) than the old farm.
- 2 The chicken house is *(more uncomfortable / more comfortable)* now.
- 3 The dog's life is (more boring / more interesting) now.
- 4 His food is (better / worse).
- 5 The mice have (more difficult I easier) life.
- 6 The fox's life is (better / worse).



Ask and answer in pairs.

- 1 Which is more interesting, life in the country or in a town?
- 2 Which is more difficult, cooking or working in fields?
- 3 Which is lovelier, a puppy or a small rabbit?
- 4 Which is more dangerous, riding a bike or driving a tractor?
- 5 Which is more useful, playing outside or watching TV at home all day?
- 6 Which is better, fresh milk or fresh lemonade?
- 7 Which is worse, being hungry or being thirsty?
- 8 Which is more comfortable, living in a flat or in a family house?



strange [streindʒ] a strange insect, a strange woman, to be in a strange place. Chameleon is a strange animal with an unusual skin. Mr Black lives an unusual life: he works at night and sleeps in a daytime. He is a strange man.

intelligent [in'telidʒənt] an intelligent man, an intelligent girl. Jim can do difficult sums – he is very intelligent. Dolphin is one of the most intelligent animals on Earth.

Remember!

interesting | the most interesting

The chameleon is the most interesting

lizard in the world.

It is the best actor.

good → the best bad → the worst

People are the worst enemies of chimps.

Complete each text with the words from the box and guess the animal.

becomes, catches, changes, doesn't

a) It is the most interesting lizard in the world. It is the best actor. It ... the colour of its skin like actors change clothes. It ... look very pretty. It lives in Africa. It can be brown, green, yellow, black, blue and white. When it is calm, it is green. It ... yellow because it is angry but this is not all. It can climb trees. It has a strange tail and funny eyes. It can move one eye left, and the other right. It eats insects. It ... them with a very long tongue. Its tongue is longer than its body.

catches, moves, sleeps, doesn't

b) It is the most popular bird in this book. It ... sleep at night like other birds. It ... during the day and hunts¹ at night. It has very large eyes to see better in the dark2. It can't move its eyes so it ... its neck. It flies without making any noise³. It ... mice, lizards and other small animals.

³ a noise [nɔɪz] – шум

¹ to hunt [hʌnt] – полювати ² in the dark [dɑːk] – у темряві

eat, don't, destroy, live

c) They are the most intelligent of all animals. They are like men. They ... in African tropical forests in small family groups. They ... fruit, leaves, ants and other things. Sometimes they ... and eat meat. They love learning and playing. People like them because they are funny. They ... like life in zoos because family and friends are important to them.

don't, live, swim

d) They are called white but they have a grey back. They are the best hunters in the sea. They look like a very big fish. Some are eight metres long. They ... alone. They have long tails and ... very fast, 69 kilometres an hour. They have very sharp teeth. They eat big fish and seals. Many people think they are the most dangerous animals of all. People are afraid of them when they go swimming but they ... often attack people.

Match the questions with their answers.

- 1 Where does the chameleon live?
- 2 When does the owl hunt?
- 3 What does the owl eat?
- 4 **Why** does the owl have big eyes?
- 5 **How** does the chameleon catch insects?

- a) At night.
- b) Mice and other small animals.
- c) To see better in the dark.
- d) With a long tongue.
- e) In Africa.

OF NATURE



Make up questions to match the answers.

About the chameleon:

1 What ... ? It eats insects.

2 Why ... ? Because it's angry.

About the owl:

3 How ... ? Without making any noise.

4 When ... ? During the day.

About the chimp:

1 What ... ? Learning and playing.

2 Why ... ? Because they love freedom.

About the shark:

3 What ... ? Big fish and seals.

4 How often ... ? Very rarely.

Present your favourite animal. Use the questions.

What is your favourite animal? Why?

Is it big or small?

Is it beautiful or ugly?

Is it friendly or dangerous?

What do you know about its life?





1 \(\square\) ...look, ask and answer about the weather.

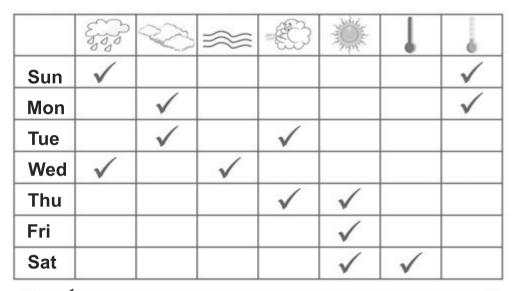


A: What is the weather like on Sunday?

B: It is rainy and cold.

A: What is on Monday?

B: Etc.



2 \(\times \)... listen to the weather forecast and complete the sentences.



- 1 This is the weather forecast for ...
- 2 We'll have four ...
- 3 In the morning it is going to be ...
- 4 At lunchtime ...
- 5 In the afternoon ...

¹ a forecast [ˈfɔ:kʌst] прогноз

NOW YOU CAN

3 \(\square\) ... read and choose the correct answer.

- a The poles are (coldest / the coldest) places on Earth.
- b Winter is (the happiest / happier) time for the polar bears in the Arctic.
- c The biggest tropical forests (on the world / in the world) are in South America.
- d The Dnieper is (the biggest / bigger) river in Ukraine.

4 \(\int \text{... compare}^1 \text{ the domestic}^2 \text{ animals with the words:}

shorter faster thinner more interesting longer fatter more intelligent more beautiful

5 \(\square\) ... say which of the animals is:

the biggest the most Intelligent

the most dangerous the strangest

the fastest the longest the funniest the most interesting the worst

6 \(\square\) ... choose one of the animals and say five sentences about it.

7 \(\times \) ... write a paragraph about your favourite season of the year.

to compare [kəm'peə] порівнювати domestic [də'mestɪk] свійський





Listen and repeat.



a cooker ['kʊkə]



a toilet ['tollet']



a wardrobe ['wɔ:drəʊb]



in the middle (of) ['midl]



in the corner ['kɔ:ra']



between [bi'twi:n]



Read and guess. More than one answer is possible.

- 1 You sit on it.
- 2 You cook on it.
- 3 You sleep on it.
- 4 You put clothes in it.
- 5 You put books in it.
- 6 You watch it.
- 7 You put food in it.



a) Listen and read.



I like my kitchen. The walls are pink. There is a fridge on the left and a cupboard on the right. There is a sink in the corner. There is a gas-cooker between the sink and the cupboard. There is a table and there are four stools in the middle of the kitchen.

b) Read again and draw Kate's kitchen.

4


Complete the sentences.

In my living-room there is a ..., there is a ... and there are ...

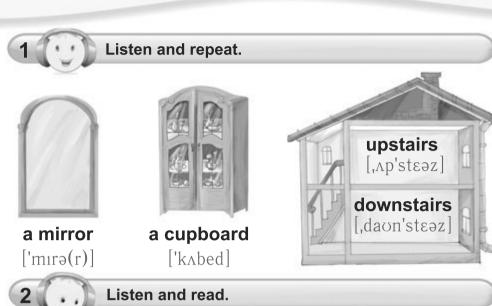
In my kitchen ... In my bathroom ... In my bedroom ... My favourite room is ... because there ... in it.



Write about the room of your dream.







traditional [trə'dɪʃnəl] – Traditional English tea is tea with milk. A fireplace is a traditional place in English homes. Pupils in our school wear a traditional green uniform.

ENGLISH HOMES

Some English families live in flats, but lots of people have got their own¹ houses. There are two floors² in a traditional English house.

Two or three bedrooms and a bathroom are upstairs. The living-room, the dining-room, the kitchen and a hall are downstairs.

The living-room is usually a favourite in the house. There is always a sofa, some chairs and armchairs in it. There is often a carpet on the floor. It makes the room comfortable. The British people usually have a fireplace in the living-room. They sometimes call this room a sitting-room because they

¹own [əʊn] — власний ²floor [flɔ:(r)] — поверх

often spend evenings in armchairs near the fireplace. They read books, watch TV, listen to music or sit around and talk. People in Britain like their homes and often say, "There is no place like home" or "East or West, home is best." ³





Ask and answer in pairs.

- 1) Do all people in Britain live in their own houses?
- 2) How many floors are there in a traditional English house?
- 3) Which rooms are usually upstairs/downstairs?
- 4) Which room is a favourite in a traditional English house?
- 5) How do Englishmen sometimes call a living-room? Why?
- 6) What do the British think of their homes?



Read and say.

This is Janet. She is from England. She wants to know about your flat / house. Tell her about it.



³ East [i:st] or West [west], home is best. — У гостях добре, а дома найкраще.





Listen and repeat.



a street [stri:t]



a block of flats
[blok by flæts]



a building
['bilding]



a house [haus]



Listen and read.

My home is London. What is London? It is a big city. I live at 10 Green Street.

My street is very nice.

There are not many cars in my street.

I live in a house.

My house is blue and it is not very big.

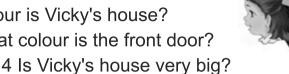
The front door is red. The rooms in my house are small. My room is small, too. It is always messy but I like it.





Ask and answer in pairs.

1 Where is Vicky's home?2 What colour is Vicky's house?3 What colour is the front door?





Remember!

5 Is Vicky's room big or small?

Vicky lives at 10 Green Street.

number + name of the street the address



a) Say where Vicky's friends live.



... lives at ...

b) Write where you live.

I live at Street.



Talk to your classmate.



- What's your first name?
- Kate.
- What's your surname?
- Smith.
- What's your address?
- I live at ...







Listen and repeat.



a bridge [brid3]



a museum [mju:'zɪəm]



an underground ['Andəgraund]



a city ['s1t1]



a town
[taon]



a double-decker [,dAbl 'dekə]



Listen and read.







London is a big city. It's in England. There is a river in London. It's called the Thames.

There are a lot of bridges over the Thames. The Tower Bridge is very old and very famous. It can go up and down.



MY HOME

There is a big park in London. It's called Hyde Park. You can do a lot of things there. You can walk, run, ride a bike or ride a horse.

There are a lot of old buildings and museums in London. The British Museum is very famous. You can see some very old things there like mummies (['mʌmɪz] - мумії).

There are a lot of cars and buses in the streets of London. London taxis are black and London buses are red. What are these big buses called? Double-deckers, of course. There are also trains that go under the streets. This place is called the underground. The trains there are very fast.



a double-decker



Hyde Park



The National Gallery
[ðə ,næʃənəl 'gælərı]



The British Museum



London Taxi



3 0

Complete the sentences.

- 1 London is a big c...
- 2 The Thames is a r...
- 3 The Tower B... can go up and down.
- 4 In Hyde P... you can do a lot of things. You can run, walk, ride a b... or ride a h...
- 5 You can see mummies in the British M...
- 6 The place where t... go under the streets is called the u...



Listen and sing the song.

THE SONG OF PEOPLE

Sing a song of people Walking fast or slow, People in the city Up and down they go.

People going shopping, People on the bus, People passing, passing Next to and in front of us.

People in the metro,
Underneath¹ the ground,
People driving taxis
Round and round and round...

Sing a song of people
Who like to come and go;
Sing of city people
You see but never know!

¹ underneath [,∧ndə'ni:Θ] — під (чимось)

MY HOME

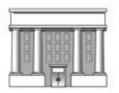


Listen and repeat.



a supermarket

['su:pə,ma:kıt]



a theatre ['⊖₁ətə]



a market ['ma:kit]



a circus
['sɜ:kəs]



a cinema

[ˈsɪnəmə]



a gallery ['gælərı]



Listen and say.

Vicky: Bill, meet

Peter. He is my

cousin from York.

Bill: Hi, Peter!

Peter: Hello, Bill!

Vicky: Peter wants to have a walk round the city.

Peter: Is there any museum near

here?







Bill: No, there isn't. But there is a nice circus in the street.

Peter: Really? Are there any animals in the circus?

Bill: Yes, of course.

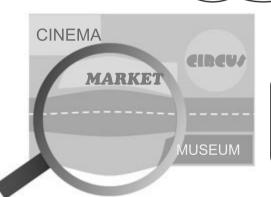
Peter: Great! Can we go there?

Bill: Sure.



There is a ... in the town.

There isn't any ... in the town.





market, museum, gallery, cinema, theatre, circus



Look at the picture above. Ask and answer.



Yes, there is. / No, there is not.







Listen and repeat.



between [bi'twi:n]



behind [bi'haind]



opposite ['ppəzit]



restaurant ['restərpnt]



a bank [bænk]



a post office ['pəʊst ,pfis]



Listen and say.

Vicky: Look, Peter. This is my street.

Peter: It's very long. Where is

the food shop?

Vicky: It's next to the gallery.

Peter: And where is the

gallery?

Vicky: The gallery is down

the street.





Peter: What is this beautiful building in front of us?

Vicky: It's a restaurant.

Peter: Is there a theatre in the

street?

Vicky: No, there isn't. But there are two cinemas down the street.

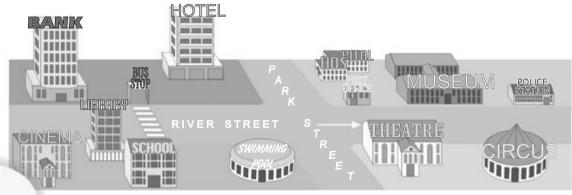


3 ... 1

Look, read and fill in with the words from the box.

- 1) The museum is <u>between</u> the Post Office and the Police Station.
- 2) The school is ... the library.
- The Post Office is ... of Park Street and River Street.
- 4) The circus is ... of the theatre.
- 5) The school is ... the cinema and the swimming pool.
- 6) The hospital is ... to the Post Office.
- 7) The bank is ... to the bus stop.


between
behind, next,
on the left,
on the right,
opposite,
on (at) the
corner







Imagine you are in the phone box in the picture.
a) Say what there is in the street.



b) Ask and answer in pairs.


down the street, behind, opposite, in front of, next to, to the left / right, between



Where is ...?

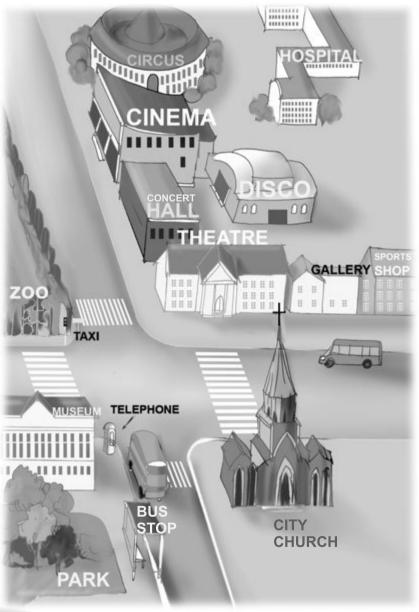






Play the guessing game in pairs.

Choose a place on the picture.
Your partner should guess where you are.



A: Is it behind /
in front of /
between /
next to /
opposite / on
the left (right)
side of ...?

B: Yes, it is. /
No, it is not.
It is next to

A: Is it the ... ?

B: ...





Listen and repeat.



a bakery ['beikəri]



a library
['laɪbrərı]



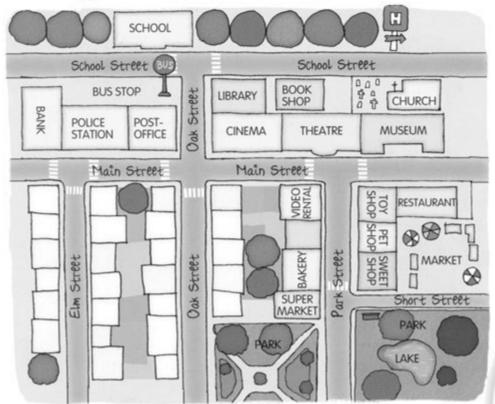
a bus stop
['bas stop]



a police station [pəˈliːs ˌsteɪʃn]



Listen and point to the right places in the picture.







a) Listen and read.

I live in Park Street. It is small, but there are some interesting places to see. There are two parks in my street. I like parks because there I can play with my friends. It is not difficult to find my house. It is between the bakery and the video rental. I go to the bakery every day after school, because you can buy delicious doughnuts there. You can borrow great videos at the video rental. I like comedies and action films best. Next to the bakery there is a supermarket. And then, just opposite my house, there is Uncle Phil's pet shop. There you can see all kinds of pets. I like Molly, the little monkey best. On the left side of the pet shop there is a toy shop.

They have got a big collection of robots there. On the right side of the pet shop there is a sweet shop. There you can buy the best lollipops in town. It is great to live in Park Street, isn't it?

a lollipop

b) Match to make up true sentences.

- 1 Nick's house is ...
- 2 The bakery is ...
- 3 The pet shop is ...
- 4 The sweet shop is ...
- 5 The toy shop is ...

- a) opposite Nick's house.
- b) on the left side of the pet shop.
- c) on the right side of the shop.
- d) between the video rental and the bakery.
- e) next to the supermarket.



c) Ask and answer in pairs.



A: Is there a school in Park Street?

B: Yes, there is. / No, there isn't.

A: Where is the ...?

B: It is ...





Talk to your classmate about his / her street.



A: Is there a park in your street?

B: Yes, there is. / No, there isn't.



pet shop

theatre

gallery

theatre

library

bus stop

post office

bank

bakery

restaurant

museum





Listen and repeat.



go down the street



turn left [t3:n]



turn right



cross the street



pass the shop



Look, listen and say.

a

M: Excuse me, where's the cinema?

N: Go down this street. The cinema is on the right, next to


the museum.


M: Thank you.

N: That's OK.











b

M: Excuse me, where's the hospital?

N: It's in High Street. Go down this street. Then turn right. The hospital is opposite the park.

M: Thank you.

N: That's OK.

C

M: Excuse me, where's the bookshop?

N: It's in High Street. Go down this street. Then turn left. The bookshop is between the pet shop and the CD shop.

M: Thank you.

N: That's OK.





Ask and answer in pairs.

police station, church, school



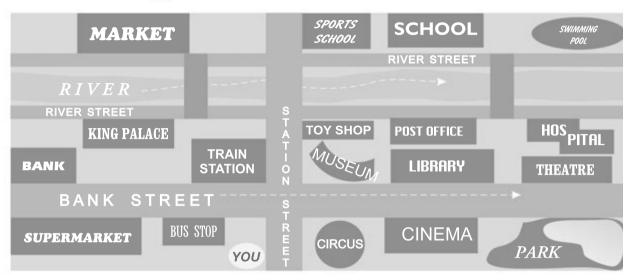
- A: Excuse me, where's the ...?
- B: Go down this street. ...
- A: Thank you.
- B: That's OK.







Read, look and find out the place.



- 1 Go along the Station Street, cross the Bank Street, pass the Train Station, turn left and go along the Bridge over the river. Now you can see it.
- 2 Cross the Station Street, go along the Bank Street. It is next to the Circus.
- 3 Go along the Station Street, cross the Bank Street and go to the River Street, turn right and cross the Station Street, pass the Toy Shop and the Post Office and here you are. It is next to the Post Office.
- 4 Cross the Station Street, then cross the Bank Street, pass the Museum and the Toy Shop. It is opposite the Post Office, between the Sports School and the Swimming Pool.

a cinema

b school

c market

d hospital

MY HOME



Listen and say.

Vicky: Tomorrow is Sunday.

What can we do?

Nick: I haven't got any idea.

Peter: Let's go to the museum!

Bill: Which one?

Vicky: The one in the Art

Street!

Nick: Here is the map. Let's

look and find it!





Vicky: Look. We walk down the Hill Street. Then we cross the King's Street and turn right to the Art Street. The museum is on the left next to the supermarket.

Bill: Great! When can we meet?

Nick: Let's meet at 12 at the bus stop.



Talk to your classmate.



A: Let's go to ...

B: Where is it?

A: Look at the map. We walk ...
Then we cross / turn ...







Look, listen and follow.

- A: Wow, that's great! I can see so many people! They are walking in the streets.
- B: Yah. Oh, look, Ben, is that our English teacher Miss Simpson?
- A: Where?
- *B:* Over there! She's going down the Pink Street. Look, now she's crossing the Smile Street and passing the theatre.
- A: I can't see her, Bob.
- B: Look here, Ben, she is turning right, to the Sun Street. Look, now she's in front of the house next to the Circus. Can you see her now?
- A: Oh, yes, I can.
- B: But what is the house, she is going to?
- A: I don't know. It's between the museum and the postoffice.
- B: May be it's a school for teachers ...







Listen again, choose and complete.

- 1 Miss Simpson is the boys'
 - a) Music teacher b) teacher of English
 - c) teacher of Science
- 2 Many ... are walking in the streets.
 - a) teachers b) friends c) people
- 3 ... can't see the teacher.
 - a) Ben b) Bob c) Boys
- 4 The house the teacher is going to is in
 - a) Smile Street b) Pink Street c) Sun Street
- 5 The house is between
 - a) the museum and the lake
 - b) the museum and the post office
 - c) the circus and the post office
- 6 This house is a
 - a) library b) school for teachers c) sports school

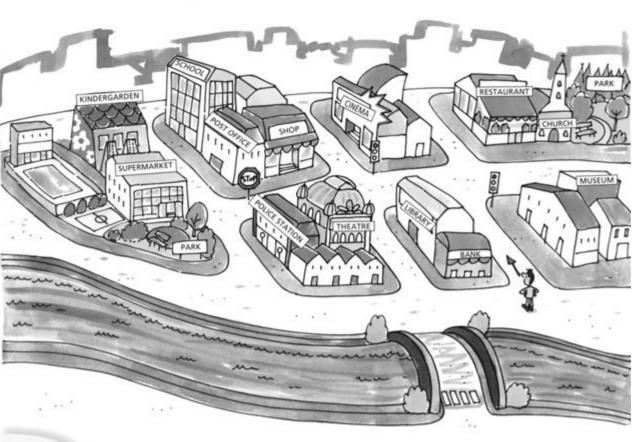


Act out the scenes of task 1 on page 149.

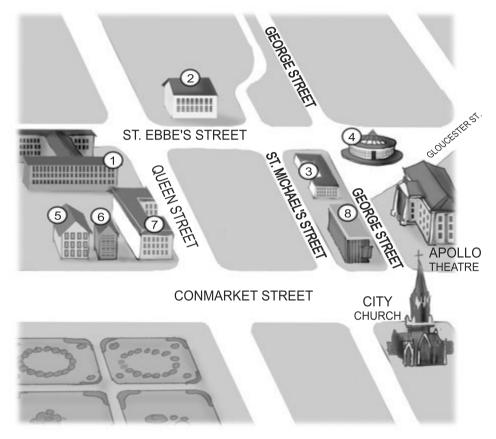




- 1 ✓ ... look at the map, read the sentences and guess the places.
 - 1 It is behind the post office. It is the ...
 - 2 It is between the restaurant and the park. It is the ...
 - 3 It is next to the school. It is the ...
 - 4 It is opposite the church. It is the ...
 - 5 It is in front of the supermarket. It is the ...
 - 6 It is behind the bank. It is the ...
 - 7 It is opposite the cinema. It is the ...



2 V ... look at the map and help a passer-by¹.



- 1 Museum of Modern Art
- 2 Library
- **3 Computer Centre**
- 4 Market

- **5 Post Office**
- 6 Job Centre
- 7 Information Centre
- 8 Restaurant

You are near the library. A passer-by says:

- Excuse me. Can you tell me where the Information Centre is?
- Excuse me. Could you tell me where the Apollo Theatre is?
- Excuse me. Tell me where the City Church is, please.

¹ a passer-by [,pɑ:sə'baɪ] — перехожий



3 **V**

... read and answer the questions about the capital city of Ukraine.

KYIV

Kyiv is the capital of Ukraine. There is a river in Kyiv. It's called the Dnieper. There are some bridges over the Dnieper. The Paton Bridge is one of the most famous bridges.

Kyiv is green. There are many parks in the city. The biggest one is called Hydro Park. There are different attractions there.

Kyiv is old and beautiful. You can go down Andriyivskyi Uzviz or







Volodymyrska Hirka.
There are a lot of churches and cathedrals in Kyiv. You can visit museums and galleries or theatres and cinemas.

NOW I CAN

Kyiv Underground is called Metro. It is a very busy place. You can see hundreds and thousands of people there. The main street of the city is called Khreshchatyk. People like waking along this street. There are lots of shops and



markets, banks and restaurants in Kyiv, too. Lots of people visit Kyiv every day.

- a What's the capital of Ukraine?
- **b** Is there a river? What's it called?
- **c** Are there any famous bridges over the river? What are they called?
- **d** Are there any cathedrals?
- e Are there any museums and galleries?
- **f** Are there theatres and cinemas?
- **q** What is the main street called?
- h Are there any parks? What is the biggest park called?
- i What are the busy places of the city?

4 √ ... role-play the situation in pairs.

You've got a guest at home.

You're showing some places in your town to him / her. Your guest is asking questions. You can answer them.

5 \(\square\) ...write some sentences about your street.

1 . . Match the sentences to the pictures.

- My name is Gus.

 I go to school by bus.
- My name is Jerome.

- 3 I'm Maxi. I go by taxi.
- Hello, I am Mike.
 I ride my bike.
- Hello, I am Star.


 I go to work by car.

- Hi, I am Jane.
 I go to work by train.
- My name is Wayne.

 I fly in a plane.









- to travel ['trævl] to travel to the south, to travel by train, to travel about Ukraine. Jim likes travelling by plane. My family usually travels by car. Are you going to travel on holidays?
- to stay ['ster] to stay with friends, to stay at granny's, to stay in the mountains, to stay for a weekend. We stayed at the hotel for a week. Where are you going to stay on your summer holidays?
- **a trip** [trip] to be on a trip. We are on our trip to Scotland. Have a nice trip!





In pairs, look, read and say as in the example.

Example:

- A: Mike and Terry are travelling by bus.
- B: No, they aren't. They are going by taxi.



- 1 Ann is travelling by train.
- 2 Mike and Terry are travelling by car.

Oxford

- Mike & Terry Scotland Alice & Bob
- 3 Jenny is going by plane.
- 4 Nick is travelling by bus.
- 5 Alice and Bob are going by ship.
- 6 Polly is travelling by taxi.

Say what kind of travelling is the fastest, what transport is slower than the other one.

comfortable, pleasant, exciting, nice, fast, slow, interesting

Example: Taxi is the fastest transport in the city. Travelling by train is more comfortable than travelling by bus.

5	Make up sen	tences.			
Last summer	my friends the Browns my parents and I	travelled to	the seaside the mountains the river Paris	by	



Do the survey¹. Then draw a graph.



Do you go to school by bus?

No, I don't.

Do yoù ride a bike to school?

Yes, I do.

	How	we c	ome	to	scho	اه
10-						
8-						
6-						
4-						
2-						
0-						
	bike	Car	taxi	bus	train	walk

Listen and say the rhyme.

TRAINS

Over the mountains, Over the plains²,

Over the rivers

Here come trains

Carrying³ passengers,

Carrying mail⁴

Over the country

Here come trains.



¹ a survey ['sɜːveɪ] - дослідження ² a plain [pleɪn] — рівнина

³to carry [ˈkæri] – нести, везти ⁴mail [meɪl] – пошта





Listen and read.

arrive [ə'raɪv] to arrive in England, to arrive in a big city, to arrive in a small town, to arrive at the railway station. He arrived yesterday. When is the train arriving?

leave [li:v] to leave home, leave the station. The train leaves at 5. When does the train number 177 leave for London?

platform ['plætfɔ:m] The train number 38 to Oxford leaves at 7:30 from platform 3. Which platform does the train to London leave from?

information desk [,infə'meiʃn ,desk] Where is the information desk? If you need any information you may get it at the information desk.



Listen and say.



Mother: Your grandpa is going to visit us tomorrow.

Vicky: Hooray! Is he going to come by train or by bus?

Mother: By train. He asked to meet him at the railway¹ station at 3 o'clock.

¹ railway [ˈreɪlweɪ] – залізничний

MOVE

Mother: I think we need the information desk here.

Vicky: I can see it! Look. It's over there.



Mother: When does the train from Liverpool arrive, please?

Woman: At 3:15, madam. Mother: Which platform? Woman: Platform four.

Mother: Thank you.



l – me

you – you we – us

he - him you - you

she – her they – them

it - it







Say if the sentences are true or false.

- 1 Vicky's grandpa is going to visit them next weekend.
- 2 Grandpa is going to come by taxi.
- 3 Vicky and her mum are going to meet grandpa at 3 o'clock.
- 4 They are looking for the information desk.
- 5 The train arrives at 4:15.
- 6 It arrives at platform 3.



Make up as many sentences as you can.

The train			London	
The plane	arrived	in	platform	on time.
The bus	didn't arrive	at	railway	late.
The car			station	
			Kyiv	



Change the underlined words into 'you', 'him', 'her', 'them', 'us' or 'it'.

- 1 I can see my friends on this photo.
- 2 Let's meet aunt Meg at the railway station.
- 3 Look! I can see Bob in that bus.
- 4 Help your mother to do shopping.
- 5 I asked my parents to buy me a pet.
- 6 Fred is looking for his pet.



Act out the scenes of task 2 in pairs.





Listen and repeat.



a ticket ['tıkıt]



a passenger ['pæsindʒə]



a suitcase ['su:tkeis]



Listen and read.

WHY TO TRAVEL?

If you like a change, travelling is the best way to be in different places and meet different people. When you travel, you can see and learn lots of new things.

First, you must arrange¹ your trip. There are many travel agencies which can help you to choose the place and your means of transport. Agencies buy tickets, book hotels and do all the papers for your trip. When you have tickets for some kind of transport, you are a passenger.

Then you have to pack your suitcase. Take some clothes and personal things. Don't forget a camera to take pictures of some interesting sights of a city or beautiful views of nature. It is always pleasant to watch the photos of some happy moments of your life!

to arrange [əˈreɪndʒ] – організувати, підготувати

ON THE



Choose and complete.

- 1 Travelling is the best way to ...
 - a) meet famous people
 - b) learn lots of new things
 - c) visit friends
- 2 You must ... first.
 - a) ask your teacher
 - b) choose the means of transport
 - c) arrange your trip
- 3 Travel agencies help to ...
 - a) choose the place and transport
 - b) meet different people
 - c) learn lots of new things
- 4 When you have your tickets you are a ...
 - a) traveller
 - b) passenger
 - c) travel agent
- 5 When you pack your suitcase ...
 - a) ask the travel agent for help
 - b) take only warm clothes
 - c) take some clothes and personal things
- 6 If you take a camera you can ...
 - a) enjoy photos after your trip
 - b) make a present
 - c) put it into your suitcase







Remember!

- to travel on business ['biznis] for pleasure ['ple3ə]
- to | **get to know** | new things

4 · · Con

Complete with 'on', 'for' or 'by'.

- 1 Liz always travels *by* plane *on* business.
- 2 His parents often travel ... pleasure.
- 3 Mary likes travelling ... foot.
- 4 Travelling ... ship is my favourite kind of travelling.
- 5 Last summer we went to the seaside ... car.
- 6 My father is very busy. He often travels ... business.
- 7 Do you like travelling ... business or ... pleasure?

5

Speak on travelling.

- 1 Do you agree that the best way to study nature is to travel?
- 2 Why do people travel when they are on their holidays?
- 3 Who can help to arrange everything for your trip?
- 4 What means of transport can you travel by?
- 5 What do you have to do before your trip?
- 6 Why do people take cameras?
- 7 Why do they take photos?

ON THE



Listen and repeat.



luggage ['lʌgɪdʒ]



a ticket office ['tɪkɪt ˌpfɪs]



a timetable board ['taım ,teɪbl 'bɔ:d]



a bus station
[bas 'steisn]



an airport ['ɛəpɔ:t]



Complete with the words from the box.

ticket, luggage, passengers, taxi, railway station, time-table board, platform, arrive

- 1 Did you buy the ...?
- 2 The ... who are going to Liverpool, please go to the seventh

MOVE

- 3 Do you know when the train from Oxford ...?
 - Sorry I don't know. Look at the ... please.
- 4 How did you get to the ...?
 - We went by
- 5 Where is your ...?



a (sea) port

['si: po:t]



Role-play the situation. Use the example.

A is a passenger, who wants to get some information.

B is a clerk at the information desk. B answers A's questions.


Train to	Leaves	Platform	Arrives
Oxford	4:00	4	4:15
Liverpool	7:15	3	3:30
Paris	9:55	6	12:05
Kyiv	12:00	2	7:10
Berlin	3:30	1	5:45
Lviv	1:40	7	6:50

Example: A: When does the train to Kyiv leave?

B: It leaves at 12:00.

A: When does the train to ... arrive?

B: It arrives in ... at ...







a) Match to make up a dialogue.

AT THE TICKET OFFICE

A: I would like a ticket to London, please.

A: In the evening.

A: When does the train leave?

A: Excellent. And when does it arrive in London?

A: OK. How much is the ticket?

A: Thank you.

B: At 7:30 pm.

B: Just a minute, please. I think the train number 57 is the best for you.

B: When are you going to leave?

B: At 9 pm.

B: Have a nice trip!

B: £9.



b) Act out the dialogue in pairs.

5 😲

Ask questions. Use the words in brackets as in the example.

Example: Dan is going to go to Egypt by plane. (How)

How is Dan going to go to Egypt?

- 1. Their train arrived in London 5 minutes ago. (When)
- 2. We are going to go to France by ship. (How)
- 3. The train number 51 leaves for Paris at 5 o'clock. (When)
- 4. We bought the tickets at the ticket office. (Where)
- 5. There is a waiting hall at the station. (What)
- 6. Mary and her mother went by bus. (Who)





Listen and repeat.



a tram [træm]



an underground [,\lambdand='graond]



a trolley-bus ['trplibAs]



Listen and say.

Vicky: Hi, Nick. What are you reading?

Nick: I am reading an email from my American uncle.

Vicky: Does he live in the USA?

Nick: Yes, he does. He lives in New York. He invites me

to visit him.

Vicky: Oh, really? How are you going to get there?

Nick: By plane, of course!

Vicky: I went by plane to Greece last summer...

Nick: Oh, do you know how I can get to the airport?

Vicky: You can take a

taxi. Or you can

go there by underground. It is cheaper.

Nick: Thank you, Vicky.



ON THE

Remember!

a train

a plane

a taxi

a bus

a tram

a trolley bus



Choose and complete.

- 1 Nick is reading ...
 - a) a book
 - b) a letter
 - c) an email
- 2 Nick's uncle lives in ...
 - a) England
 - b) the USA
 - c) France
- 3 Nick is going to get to New York by ...
 - a) train

b) taxi

c) plane

- 4 Vicky went to Greece by ...
 - a) plane

b) train

- c) car
- 5 The cheapest way to get to the airport is to go there by ...
 - a) train

b) underground

to take

to catch

to miss

c) taxi



Ask and answer in pairs.



How can I get to the (railway station?)

∠You can take a …∠ Or you can catch a …



museum, bus station, theatre, airport, railway station, centre, seaport, Kyiv, the USA, Italy





Listen and read.

- journey ['dʒɜ:ni] an interesting journey, to go on a journey, a three-day journey. A journey is a long trip. Are you going on a journey this week?
- **voyage** ['vɔɪ-ɪdʒ] to go on a voyage. A voyage is a journey by sea. You may have a voyage on the river, too.
- to board ['bo:d] Were there many passengers on board the ship? Sailors help the passengers to board the ship.
- **beforehand** [bɪˈfɔːhænd] to buy the tickets beforehand. We always buy tickets beforehand. When you travel by plane you should buy the tickets beforehand.

AT THE AIRPORT

Airport is like a little town.
It has got its own shops,
banks and cafés. It is always
busy. There are a lot of
people at the airport. Usually
passengers buy their tickets
at the ticket offices
beforehand. They arrive at the
airport by taxi or by bus.



If you have a lot of time before your flight¹ you can wait in a comfortable armchair in the waiting hall. Some passengers like to buy souvenirs at the airport shop. Others buy a newspaper or a magazine. If you are hungry

¹ a flight [flaɪt] – політ

you may have a snack¹ at a café. Children like to watch the pilots and mechanics through the big airport window.

When your flight is already announced² you have to pass the check-in desk. They weight your luggage, check your tickets and passports there. If everything is OK ['eə you get on the airbus. It takes you to the plane.



an air hostess
['eə həʊstɪs]



¹ a snack [snæk] — легка закуска; ² to announce [əˈnaʊns] — оголошувати



6 ...

Describe an airport and a flight.

- 1 Where do passengers buy their tickets?
- 2 How can you arrive at the airport?
- 3 What does an airport look like? Why?
- 4 What do people do before their flight?
- 5 What do children like doing in the airport?
- 6 What do they usually do at the check-in desk?
- 7 How can you get to the plane?
- 8 What does the airhostess do?



Role-play the situation in pairs.

You are a traveller. Answer the interviewer's questions.

You: ...

Interviewer: How did you get there?

You: ...

Interviewer: Where did you buy tickets?

You: ...

Interviewer: How long did it take you to get there?

You: ...

Interviewer: Where did you stay?

You: ...





Listen and read.

- **tour** [toə] a long tour, a tour around the world. This tour is very interesting: we can visit many different places. I enjoyed my tour about Ukraine very much.
- tourist ['toanst] an active tourist, a good tourist. If you are on a tour, you are a tourist. I am a big tourist because I travel for enjoyment a lot. Many tourists visit London every year.
- **sight** [sait] an interesting sight. What a beautiful sight! There are many beautiful sights over the Dnieper river. I like watching beautiful sights of the Carpathian mountains.
- **sightseeing** ['spit,si:ŋ] go sightseeing. I am fond of going sightseeing in a big city. The book tells about some interesting places for sightseeing.
- **royal** ['rpiəl] the royal family, the royal park. It's a royal palace because it belongs¹ to the Queen.

LONDON SIGHTSEEING TOUR

Hello, ladies and gentlemen. We welcome you to London. London's most famous sights are the Tower Bridge, Big Ben and the Houses of Parliament, Trafalgar

Square and St.Paul's Cathedral. You'll see all these places and much more of London from our red double-decker.

BIGD BIGD SIGHTSEEING TOUR OF LONDON

¹ to belong [bɪˈlɒŋ] — належати

We start from Trafalgar Square. On the column in the centre there is a statue of Admiral Nelson. To the left of us you can see the National Gallery. Now we are coming to Piccadilly Circus. It is the meeting point of six streets.

We have just passed Piccadilly Circus and now we are making our way to Buckingham Palace. Now we are at Buckingham Palace. It is London home of the Queen. Look, they have just changed the Guard. It happens every day at 11.30 am.



Changing the Guard [aa:d]

We have just turned left and

you can see St. James's Park. It is one of the royal parks...

... on the right you'll see Covent Garden. It is a tourist shopping centre with cafés and restaurants. We'll stop here so that you can go shopping. Our tour has finished. I hope very much that you have enjoyed this tour of London. Thank you and goodbye.


I have been to London.

I have done many interesting things.

I have seen the Queen.

I have taken lots of photos.

Remember!



be - was / were - been [bi:n]

do – did – done [dpn]

see – saw – seen [si:n]

take - took - taken ['teikn]



Choose and complete the sentences.

- 1 They have started from ...
 - a) Buckingham Palace b) Trafalgar Square
- 2 They have seen ...
 - a) National Gallery
- b) the river Thames
- 3 They have visited ... which is the London home of the Queen.
 - a) St. James's Park
- b) Buckingham Palace
- 4 They have done shopping at ...
 - a) Covent Garden
- b) Piccadilly Circus
- 5 They have enjoyed ...
 - a) the double-decker
- b) the tour

Look, read and compare.



The bus is turning left.



He is passing the shop.

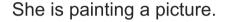


The bus has turned left.



He has passed the shop.







She has painted a picture.



I am opening the window.



I have opened the window.

Remember!

I / We have already seen the Tower of London. He / She has already done shopping.

You / They have already taken some photos.

have not = haven't

has not = hasn't

We haven't seen the Queen yet.
She hasn't visited London yet.
They haven't been to the Zoo yet.

ON THE



a) Listen and read.

- 1) London Zoo
- 2) Trafalgar Square
- 3) The Houses of Parliament
- 4) The British Museum
- 5) St. James's Park
- 6) Madame Tussaud's
- 7) The Tower of London
- 8) Buckingham Palace
- 9) The Museum of Childhood
- 10) Changing the Guard
- 11) The Natural History

 Museum
- 12) Piccadilly Circus
- 13) Regent's Park
- 14) The Tate Gallery

- 15) The Thames
- 16) Big Ben
- 17) Westminster Abbey
- 18) The National Gallery
- 19) St. Paul's Cathedral
- 20) Hyde Park
- 21) Tower Bridge
- 22) Covent Garden



b) Read and say what the tourists have already seen or visited and what they have not seen in London.

The tourists have just finished their tour.

They have already seen 2, 3, 5, 7, 8, 10, 12, 15, 16, 17, 18, 19, 20, 21, 22. They haven't yet seen 1, 4, 6, 9, 11, 13, 14.

Example: They have already seen Trafalgar Square. They haven't visited the Tate Gallery.





Read and role-play the situation.

Open the back cover of the book, look at the map inside and make up a sightseeing tour from any place you like. Use the following phrases.

- 1 Good morning, boys and girls. Welcome to our sightseeing tour. We are now ...
- 2 We have just crossed (passed, seen, turned left/right into ... street) ...
- 3 Now we're making our way along (crossing, passing, going along, turning right/left into ... street, going round) ...
- 4 Some minutes ago we crossed (passed, turned left/right, were, saw) ...
- 5 Look to the left (straight ahead, in front of us) and you'll see ... We'll stop here for half an hour and you can do some shopping.



Listen to your classmate's sightseeing tour and show it on the map.

• Whose tour is the most interesting?



Listen, read and remember.

buy – bought – bought [bɔ:t] catch – caught – caught [kɔ:t] come – came – come [kʌm] eat – ate – eaten ['i:tn]



fly - flew - flown [fləon]
get - got - got [gpt]
go - went - gone [gpn]
have - had - had [hæd]
learn - learnt - learnt [lɜ:nt]

read - read - read [red]

tell - told - told [təʊld]

write - wrote - written ['rɪtən]



Make true answers to the following questions.

- 1 Have you ever flown by plane?
- 2 Have you ever read about Admiral Nelson?
- 3 Have you ever gone shopping without your mother?
- 4 Have you ever written an email?
- 5 Have you ever told your friend about your family?
- 6 Have you ever eaten sushi?
- 7 Have you ever come home at 11 pm?
- 8 Have you ever seen an elephant?



Ask your classmate what he / she has done. Use the verbs¹ from the box and answer.

be, see, play, read, write, eat, buy, go



Yes, I have.

Yes, (very) often.

Yes, once (three times).

No, I haven't.

No, never.

¹a verb [vз:b] – дієслово

MOVE



Listen and say how the Americans call their taxis and underground in New York.

Vicky: Hi, Nick! Did you enjoy your stay in New York?

Nick: Yes, I did. It was great!

Bill: What does New York

look like?

Nick: Well, it's a very big city.

The streets are very
busy with cars, buses
and taxis. New York
taxis are yellow. They
are called cabs.



Bill: Is there an underground in New York?

Nick: Yes, there is. I have learnt that it is called the subway.

There are a lot of very tall



The Brooklyn ['broklin] Bridge



a skyscraper ['skaiskreipə]

buildings in the city. They are called skyscrapers.

Vicky: Have you seen the Hudson River?

Nick: Oh, yes, I have. There are a lot of bridges over it. I have been on the Brooklyn Bridge. It is the most famous one.

Bill: What did you do in New York?


Nick: I had a sightseeing tour.

Vicky: Have you seen the Statue of Liberty?

Nick: Yes, I have! And I have taken a lot of photos and bought some souvenirs for you!



The Statue of Liberty¹ [ðə 'stæt(u: əv 'lıbətı]



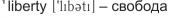
Ask and answer in pairs.

- a Where has Nick been?
- **b** What has he seen?
- c What has Nick learnt?
- **d** What has he visited?
- e What famous bridge has he been on?
- **f** What did he have?
- g What has Nick taken?
- **h** What has he bought?



Act out the talk in task 1 in a group of three.









Match to make up a dialogue. Act out in pairs.

- A: Hello. Could you give us some information about Kyiv's most famous sights?
- B:[
- A: We haven't seen anything yet. We have just come.
- B:
- A: I think a Kyiv bus sightseeing tour will be nice.
- B:



- 1 OK, fine. Let's go to Vokzalna Street. The bus tour starts from there.
- 2 What have you already seen in Kyiv?
- 3 Have a look at the photos over there and take a tour you like.





Interview a British tourist in Kyiv.

- 1 How long he / she has been in Kyiv.
- 2 If he / she has gone sightseeing.
- 3 If he / she has been to Khreshchatyk.
- 4 If he / she has been to the Saint Sophia's Cathedral.
- 5 If he / she has visited other Ukrainian towns.
- 6 What interesting places he / she has seen.





Nick: Have you visited the London Eye, Peter?

Peter: Yes, I have. It is great!

Nick: How many times have you been there?

Peter: Three times.

Nick: When did you go there

last time?

Vicky: We went there together

last Saturday.

Kate: Hello, Nick. I haven't seen you for ages! *Nick:* Hi, Kate! I have just come from New York.

Kate: Really?

Vicky: Kate, meet my cousin Peter. He comes from York. Kate: Nice to meet you, Peter. I am Kate. Have you seen any places of interest in London?

Peter: Yes. I have.

Kate: Where have you

been?

Peter: I have visited Madame
Tussaud's, Ripley
Collection and the

British Museum...

Kate: Have you been to the Tower of London?

Peter: No, I haven't, yet.





2

Complete the tables.

Present Perfect Simple

+	?	_
1	Have I?	I have not (haven't)
He has cooked	he?	He ()

Past Simple

+	?	_
I cooked.	Did I?	I did not (didn't)
She	she cook?	She did not ()
We	we?	We ()

3 ...

Make up questions.

- 1) He went to Oxford yesterday.
 - a) Did? b) When? c) Where? d) Who?
- 2) He has never been to Oxford before.
 - a) Has? b) Who? c) Where?



Ask and answer in pairs.

- A: Have you been to / visited ...?
- B: Yes, I have. / No, I haven't yet.
- A: When did you go there?
- B: I went there ...
- A: Have you seen ...?
- B: Yes, I have. / No, I haven't yet.
- A: When did you see it?
- B: I saw it ...





1 \(\square\) ... say how people get to different places.



Example: Some people go by ... Some go by ...

2 Ask and answer in pairs.



Did you travel by ...

Yes, I did. / No, I didn't.



NOW I CAN

3 \(\cdot \) ... read the text and say if the statements below are true or false.

I like travelling by sea. It is really great to breathe the sea air, to watch the fish swimming in the water. The passengers live in comfortable rooms. They have their breakfasts, lunches and dinners in a restaurant on the ship. There is a pool on board the ship, too. The passengers may swim in it and sunbathe in the sun. It is the best and the most comfortable way to travel from one continent to another. Alice



- 1 Alice doesn't like to watch fish in the water.
- 2 Passengers of ships live in rooms.
- 3 Sometimes there are pools on ships.
- 4 Passengers may walk on board the ship.
- 5 You can travel from one continent to another by sea.



4 ✓ ... read, then agree or disagree.

- 1 Travelling is very popular nowadays.
- 2 The fastest way of travelling is by train.
- 3 Travelling by plane is slower than by train.
- 4 Travelling by car is the best.
- 5 Trains are more comfortable than buses.
- 6 Train journeys are more interesting than ship voyages.
- 7 Travelling is the best way to study nature.



Example: I agree. Travelling is very popular. I don't agree. I think ...

5 V... read the text and say what there is in Heathrow Airport.



This is
Heathrow¹
Airport. It is the busiest² airport in the world.
Airplanes fly from Heathrow to more than

180 cities in 80 different countries. There are over 64 million passengers in the airport every year. There are many

¹ Heathrow [ˈhi:⊖rəʊ] — Хітроу (назва аеропорту в Лондоні)

² the busiest [ˈbɪzɪəst] — найзавантаженіший (роботою, людьми)

NOW I CAN

information desks in the airport. There are two post offices and many shops. There are toilets and showers and many restaurants. There is also a Visitors' Centre.

- 6 \(\int \)... choose the right word about the airport.
 - 1 Airplanes fly from Heathrow to over one hundred and eighty (*cities / countries*).
 - 2 Airplanes fly to (eight / eighty) countries.
 - 3 There are over (seventy-four / sixty-four) million passengers in the airport every year.
 - 4 There are (many / a few) shops and restaurants.
- 7 \lambda ... answer the questions and tell your classmate what you have done today.
 - 1 What have you eaten today?
 - 2 What games have you played today?
 - 3 What lessons have you had today?
 - 4 Who has met you today?
 - 5 What have you bought today?
 - 6 Where have you been today?
 - 7 Who has played with you today?
 - 8 Who has not come to school today?
- 8 \(\square\) ... ask your classmate what he / she has done today and write three sentences about him / her.
- 9 \(\times \) ... write some notes in your Traveller's Diary about your favourite way of travelling.

¹ a diary ['daɪərɪ] — щоденник

СЛОВНИК

INTRODUCTION

address [ə'dres] адреса again [əˈgen] ще раз, знову complete [kəm'plı:t] доповнювати, заповнювати **e-mail** ['i:meɪl] *п.* електронний лист; v. надсилати електронним листом false [fa:ls] неправдивий hear [hɪə] чути information [,ınfə'meı(n] інформація learn [la:n] вивчати, дізнаватись number ['nʌmbə] цифра, число, чиспівник personal ['ps:snəl] особистий piece [pi:s] шматок spell [spell] писати / вимовляти по літерах true [tru:] правдивий, справжній

UNIT 1

trv [trai] намагатись

after [ˈɑːftə] після around [əˈraund] навколо art [a:t] мистецтво, зображувальне мистецтво badge [bædʒ] значок, бейдж be over [bi: 'əuvə] бути завершеним because [bɪˈkɒz] тому що before [bɪ'fɔ:] перед begin [bɪˈgɪn] починати (сь) break [breik] перерва **brush** [brʌʃ] *п.* пензлик, щітка; v. фарбувати щіткою; розчісувати(сь) щіткою classes [kla:sis] уроки, заняття clothes [ˈkləʊðz] одяг comfortable ['kʌmftəbəl] зручний, комфортний

Прийняті позначення:

n. = noun (іменник)
v. = verb (дієслово)
adj. = adjective (прикметник)
adv. = adverb (прислівник)
prep. = preposition (прийменник)

Computer Sciences [kəm'pju:tə 'saıənsız комп'ютерна грамота crayon ['kreipn] крейда do sums розв'язувати задачі Drama ['dra:mə] урок драматичного мистецтва during [ˈdjuərɪŋ] упродовж feel [fi:l] відчувати, почувати (сь) feel sorry [fi:1 'spri] відчувати жаль free [fri:] вільний; безкоштовний French [frent(] французький get ready [get 'redi] готуватись glue [glu:] клей quess [ges] здогадуватись half [ha:f] половина hold [həʊld] тримати hold up підносити вверх jacket ['dʒækɪt] піджак jeans [dʒi:nz] джинси marker ['ma:kə] маркер Maths $[mæ\Thetas]$ математика **need** [ni:d] *n.* потреба; v. потребувати next [nekst] наступний often ['pfən] часто outdoors [,aot'do:z] надворі РЕ [рі: 'і:] урок фізкультури pocket ['ppkit] кишеня pound [paond] фунт стерлінгів

VOCABILLARY

quarter ['kwɔ:tə] чверть, четверта busy ['bizi] зайнятий, заклопотаний частина check [t(ek] перевіряти ready [ˈredɪ] готовий cinema ['sɪnəmə] кіно: кінотеатр Science ['saiəns] урок природничих clap [klæp] плескати в долоні наук club [klлb] клуб scissors ['sızəz] ножиці comedy ['kpmədı] комедія sentence ['sentəns] речення comic ['kpmik] комікс shop [(pp] магазин **cool** [ku:l] крутий, класний **shop assistant** [sp ə'sıstənt] **costume** ['kɒstju:m] костюм desert ['dezət] пустеля продавець special ['spe(əl] особлива річ; dinosaur ['daɪnəsɔ:] динозавр особливий drive [draiv] їхати за кермом, story ['sta:r1] оповідання кермувати study ['stʌdɪ] навчання; навчатись dwarf [dwo:f] гном subject ['sʌbdʒekt] навчальний early ['з:lı] рано предмет ever ['evə] коли-небудь teach [ti:t(] навчати favourite ['feɪvrət] улюблений test [test] тест, контрольна робота feed [fi:d] годувати then [ðen] тоді: потім find [faind] знаходити together [təˈgeðə] разом free time [fri: 'taım] вільний час uniform ['ju:nɪfɔ:m] форма одягу ghost [gəʊst] привид wear [weə] носити (про одяг) great [greit] великий; чудовий word [wa:d] слово helicopter ['helikoptə] вертоліт work [wз:k] *п.* робота; hero ['hɪərəʊ] герой v. працювати hide [haid] ховати (сь) imagine [ı'mædʒın] уявляти UNIT 2 island ['ailənd] острів act [ækt] діяти; вчиняти desert island ['dezət.aılənd] action film [ˈækʃn fɪlm] фільм у стилі безлюдний острів «екшн», бойовик jungle [ˈdʒʌŋgl] джунглі age [eid3] Bik kid [kid] дитина **answer** ['ɑ:nsə] *n.* відповідь; ladder [ˈlædə] драбина v. відповідати land [lænd] земля; країна (the) Arctic ['a:ktɪk] Арктика list [list] перелік ball [ba:l] бал look for [luk fɔ:] шукати (за) beach [bi:t(] пляж

board game ['bod geim] настільна гра

bumper car ['bʌmpə kɑ:] машинка на

broom [bru:m] мітла

автодромі

magic [ˈmædʒɪk] n. чари;

mime [maim] показувати

mean [mi:n] означати; мати на увазі

adi. чарівний

мімікою

missing ['mɪsɪŋ] пропущений **bookmark** ['bukma:k(ə)] закладка в move [mu:v] рухати (сь) bottle ['bpt]] пляшка paint [peint] малювати фарбами bring [brin] приносити, привозити palm tree ['pa:m tri:] пальма part [pa:t] частина butter ['bʌtə] масло вершкове photo [ˈfəʊtəʊ] фото Canada [ˈkænedə] Канада Canadian [kəˈneɪdɪən] канадійський pirate ['paɪrət] пірат player ['pleɪə] гравець carrot ['kærət] морква pleasure ['pleзə] приємність carton ['ka:tn] картонна коробка **рт** [,pi:'em] час після 12 години дня (упаковка) celebrate ['seləbreɪt] святкувати question ['kwest(ən] питання **гар** [ræр] реп (муз.стиль) cheese [t(i:z] твердий сир riddle [ˈrɪdl] загадка **cherry** ['t(eri] вишня rollercoaster [ˈrəʊlə.kəustə] гірка **children** ['tʃɪldrən] діти (множ.) (атракціон) correct [kəˈrekt] виправляти; ride a rollercoaster кататись на правильний cut out [knt 'aut] вирізати гірках sea [si:] mope decoration [,dekə'reı(n] декорація, shake hands [(eik 'hændz] тиснути прикраса Easter ['i:stə] Великодень руку **show** [(əʊ] *п.* шоу, вистава; exercise ['eksəsaiz] вправа v. показувати extra ['ekstrə] зайвий, додатковий **skip** [skip] стрибати на скакалці Father Frost ['fa:ðə frpst] Дід Мороз snap [snæp] клацати пальцями find out [faind 'aot] виявляти, solve [splv] розв'язувати знаходити fireplace ['fa(1)əple1s] камін stick [stɪk] липкий, клейкий take a photo [teik 'fəʊtəʊ] flour [ˈflaʊə] борошно food [fu:d] їжа фотагафувати forget [fəˈget] забувати video rental ['vɪdɪəʊ 'rentl] прокат відеофільмів fridge [fridʒ] холодильник wardrobe ['wɔ:drəʊb] шафа для одягу get [get] отримувати who [hu:] xto **get to** – діставатись до (*місця*) go shopping [gəʊ '(ppɪŋ] ходити за **UNIT 3** покупками always ['ɔ:lweɪz] завжди greeting [ˈgriːtɪŋ] вітання anything ['eniӨiŋ] що-небудь guest [gest] гість bar [ba:] плитка, брусок hang [hæŋ] висіти

holiday ['hɒlɪdɪ] свято

honey ['hʌnɪ] мед

hope [həʊp] надія

birthday card ['bз:Odei] вітальна

biscuit ['biskit] печиво

листівка з Днем народження

VOCABULARY

how many [hao 'meni] скільки (із злічуваними іменниками) how much [hao mat(] скільки (iз незлічуваними іменниками) idea [aɪˈdɪə] думка, ідея invite [in'vait] запрошувати iar [dʒɑ:] банка iuice [dʒu:s] cik know [пәʊ] знати luck [lʌk] удача Good luck! [gud 'lʌk] Нехай шастить! magnet ['mægnɪt] магніт many ['meni] багато (із злічуваними іменниками) meat [mi:t] м'ясо medium ['mi:dıəm] середній merry ['meri] веселий топеу ['тапі] гроші much [mʌtʃ] багато (із неізлічуваними іменниками) mug [mлg] кружка mushroom ['mʌ(rum] гриб next [nekst] наступний onion ['ʌnjən] цибуля раск [рæк] упаковка, пакунок party ['pa:tı] свято рау [реі] платити pear [peə] груша pence [pens] пенс (британська монета) people ['pi:pl] люди **pie** [pai] пиріг pillow [ˈpɪləʊ] подушка point [point] пункт, місце polite [pəˈlaɪt] ввічливий popcorn ['pppko:n] попкорн postcard ['pəʊstkɑ:d] поштова пистівка

price [prais] ціна рујата [рә'dʒɑ:mə] піжама relative ['relətıv] родич rice [rais] рис romantic [rəʊˈmæntɪk] романтичний sandwich ['sænwid3] бутерброд Santa Claus ['sæntəklɔ:z] Санта Клаус say [sei] сказати send [send] надсилати St [sent] святий (скорочення від Saint) stocking ['stpkin] панчоха sugar [ˈ/ugə] цукор sweets [swi:t] цукерки take away (food) [teik ə'wei] з собою (їжа на винос) tell [tel] розповідати think [Өлрк] думати tomorrow [təˈmɒrəʊ] завтра topping ['topin] покриття зверху tradition [trəˈdɪʃn] традиція twice [twais] двічі victory ['vɪktərɪ] перемога visit ['vızıt] відвідувати

UNIT 4

afraid (of) [əˈfreɪd] боятись
African [ˈæfrɪken] африканський
angry [ˈæŋgrɪ] розлючений, сердитий
animal [ˈænɪməl] тварина
Antarctic [æntˈɑːktɪk] Антарктика
attack [əˈtæk] атакувати, нападати
become [bɪˈkʌm] ставати
better [ˈbetə] кращий
boring [ˈbɔːrɪŋ] нудний, нецікавий
bottom [ˈbɒtəm] низ
buy [baɪ] купувати
call [kɔːl] кликати, називати

camel ['kæml] верблюд ground [graond] земля, грунт catch [kætí] ловити; впіймати hungry ['hʌngrɪ] голодний chameleon [kəˈmiːlɪən] хамелеон ice [aɪs] лід change [t[eind3] змінювати; important [ım'po:tnt] важливий обмінювати insect ['insekt] комаха chicken ['t(ıkın] курча intelligent [ın'telıdʒənt] розумний city ['sɪtɪ] велике місто **keep** [ki:p] тримати; утримувати; cloudy ['klaodı] хмарний дотримуватись сотрапу ['клтрэпі] компанія kilometer [ˈkɪlə,miːtə] кілометр compare [kəm'peə] порівнювати **Kyiv** ['kɪjɪv] Київ continent ['kpntinent] континент. leaf [li:f] листок (з дерева) leaves [li:vz] листя (множ.) материк dangerous ['deɪndʒərəs] небезпечний learn [13:n] вивчати, взнавати live [lɪv] жити desert ['dezət] пустеля; пустельний lizard [ˈlɪzəd] ящірка destroy [dı'strəi] руйнувати different ['dɪfrənt] інший, відмінний; London [ˈlʌndən] Лондон Lord [la:d] Господь difficult ['dɪfɪklt] складний, важкий metre ['mi:tə] метр dirty ['dɜ:tɪ] брудний mice [mais] миші Dnieper [d'ni:pə] Дніпро month [mʌn⊖] місяць (календарн.) dry [drai] сухий; сушити mouse [maos] миша **Earth** [з:⊖] Земля muddy ['mʌdɪ] брудний easy ['i:z1] простий, легкий (від болота) enemy ['enəmı] ворог North [nɔ:Θ] північ even ['i:vn] навіть пом [пао] зараз, тепер farm [fa:m] ферма ocean ['əʊ[n] океан farmer ['fa:mə] фермер owl [aol] сова farmhouse ['fa:mhaoz] фермерський paint [peint] фарбувати пензлем будинок pair [peə] пара fat [fæt] товстий paragraph ['pærəgra:f] абзац field [fi:ld] поле Paris ['pæris] Париж fill in [fil 'in] заповнювати penguin ['peŋgwɪn] пінгвін foggy ['fpgɪ] туманний plant [pla:nt] рослина forest ['fprist] ліс polar ['pəʊlə] полярний, північний fox [fpks] лис pole [pəʊl] полюс friendly ['frendlı] дружній pretty ['prɪtɪ] гарненький frosty ['frosti] замерзлий, морозний rainforest ['reinforist] тропічний ліс garden ['ga:dn] сад, город rarely [ˈreəlɪ] рідко geese [gi:s] гуси (множ.) really ['rɪəlɪ] справді

VOCABULARY

ring [rɪŋ] дзвонити Rome [rəʊm] Рим roof [ru:f] дах sad [sæd] сумний Sahara [sə'ha:rə] Caxapa seal [si:1] морський котик **see** [si:] бачити shark [(a:k] акула **sheep** [(i:p] вівця, вівці short [fp:t] короткий, низький skate [skeit] кататись на ковзанах **ski** [ski:] кататись на лижах sledge [sledʒ] кататись на санках snowball ['snəobə:1] снігова грудка snowflake ['snatifletk] сніжинка snowman ['snəomæn] сніговик South [sau Θ] південь strong [stron] сильний tall [ta:l] високий than [ðæn] ніж thin $[\Theta_{1\Pi}]$ тонкий thirstv ['Өз:stɪ] спраглий through [Oru:] yepes tongue [tʌn] язик **top** [top] вершина, верхівка tractor ['træktə] трактор tropical ['tropikl] тропічний ugly ['Aglı] негарний useful ['ju:sfl] корисний usually [ˈj:ʒuəlɪ] зазвичай weather ['weðə] погода wet [wet] вогкий, мокрий **wish** [wɪʃ] *n.* бажання; v. бажати worse [wз:s] гірший

yesterday ['jestədı] вчора

UNIT 5 attraction [əˈtrækʃn] атракціон bakery ['beɪkərɪ] хлібний магазин bank [bæŋk] банк behind [bɪ'haɪnd] позаду. за between [bɪˈtwiːn] між block of flat [blok by flæt] багатоквартирний будинок bridge [brid3] mict building ['bildin] будівля bus stop ['basstpp] автобусна зупинка capital ['kæpɪtl] столиця carpet ['ka:pit] килим cathedral [kə'Өi:drəl] собор centre [ˈsentə] центр church [t(з:t() церква circus ['sɜ:kəs] цирк city ['sɪtɪ] велике місто collection [kəˈlekʃn] колекція cooker ['kukə] кухонна плита corner ['kɔ:nə] кут cross [krps] переходити, пересікати cupboard ['kʌbəd] буфет, сервант delicious [dɪ'lɪ(əs] смачний dining-room ['daɪnɪnru:m] їдальня double-decker [.dnbl'dekə] двоповерховий автобус dream [dri:m] n. мрія; v. мріяти flat [flæt] квартира front [front] передній gallery ['gælərı] галерея go down [gəʊ daʊn] спускатись вниз home [həʊm] дім hospital ['hɒspɪtl] лікарня house [haos] будинок information [,ınfə'meı(n] інформація **јоb** [dʒɒb] робота

king [kɪŋ] король library ['laɪbrərɪ] бібліотека lollipop ['lpli ppp] льодяник на паличці main [meɪn] головний market ['ma:kit] ринок, базар messy ['mesı] в безладі metro ['metrəʊ] метро middle ['mɪdl] n. середина, adi. середній mirror ['mɪrə] дзеркало modern ['mpdn] сучасний museum [mju:'zɪəm] музей never ['nevə] ніколи opposite ['ppəzit] навпроти over ['əʊvə] над, через partner ['pa:tnə] партнер pass [pa:s] проходити (повз) police station [pə'lıs ,steı(n] поліцейський відділок Post Office ['pəʊst ,pfis] поштове відділення restaurant ['restəront] рестаран round [raond] круглий; навколо side [said] сторона downstairs [ˈdəʊnsteəz] внизу (нижній поверх) spend [spend] проводити square [skweə] площа stool [stu:l] табуретка street [stri:t] вулиця **supermarket** ['su:pə,makıt] супермаркет taxi ['tæksı] таксі theatre ['Oıətə] театр toilet ['toɪlət] туалет tower [taʊə] вежа town [taon] місто, містечко traditional [trəˈdɪ/nəl] традиційний

turn [tз:n] повертати
underground ['Andəgraond] під
землею; метро у Лондоні
upstairs [,Ap'steəz] наверху
(на верхньому поверсі)
walk [wɔ:k] йти пішки

UNIT 6

abbey ['æbɪ] абатство, монастир agency ['eidʒənsi] агенція for ages довший час, вічність agree [ə'gri:] погоджуватись air hostess [eə 'həʊstɪs] стюардеса airport ['eəpɔ:t] аеропорт along [əˈlɒn] вздовж already [ɔ:l'redɪ] вже arrive [əˈraɪv] прибувати beforehand [bəˈfɔ:hænd] заздалегідь blow [bləʊ] дути board [bo:d] борт business ['bɪznəs] справи; діловий camera ['kæmərə] фотоапарат cathedral [kə'Өi:drəl] собор change [t(eindʒ] n. обмін; v. обмінювати **cheap** [t(i:p] дешевий childhood ['t(aıldhud] дитинство column [ˈkɒləm] колона diary ['daɪərɪ] щоденник Egypt ['i:dʒɪpt] Єгипет enjoy [ın'dʒɔɪ] насолоджуватись everything ['evriOin] BCe famous ['feiməs] знаменитий fast [fa:st] adj. швидкий; adv. швидко finish [ˈfɪnɪʃ] закінчувати flight [flaɪt] політ on foot пішки get to know знайомитись

VOCABULARY

guard [ga:d] охорона her [h3:] ïï history ['hɪstrɪ] історія him [him] його information desk [,infə'mei(n desk] стіл довідок iourney ['dʒз:nɪ] подорож last [la:st] останній leaflet ['li:flət] буклет leave [li:v] залишати; покидати; виїжджати life [laɪf] життя luggage ['lʌgɪdʒ] вантаж magazine [,mæqə'zı:n] журнал means of transport [mi:nz] засоби транспорту million [ˈmɪljən] міліон moment ['məʊmənt] момент mountain ['maontin] ropa nature ['neit(ə] природа newspaper ['nju:s,perpə] газета palace ['pæləs] палац passenger ['pæsındʒə] пасажир passport ['pa:spo:t] паспорт place of interest визначне місце platform ['plætfɔ:m] платформа pool [pu:1] басейн popular ['pppjulə] популярний railway station ['reilwei 'stei(n] залізничний вокзал royal [ˈrɔɪəl] королівський scene [si:n] сцена seaport ['si:po:t] морський порт shower [ˈʃaʊə] душ sight [sait] місце; краєвид sightseeing ['saɪt,si:ŋ] огляд визначних місць slow [slat] повільний skyscraper ['skaiskrei pə] хмарочос

souvenir [,su:və'mɪə] сувенір stay [stei] залишатись; перебувати suitcase [ˈsɪɪːtkeɪs] валіза task [ta:sk] завдання them [ðem] їх. їм ticket ['tikit] квиток on time [taɪm] вчасно tour [tuə] тур, екскурсія, подорож tourist ['tuərist] турист tram [træm] трамвай travel ['trævl] подорожувати travel agent туроператор traveller ['trævlə] мандрівник trip [trip] поїздка, подорож be on a trip бути у поїздці trolleybus ['trolibas] тролейбус us [AS] Hac verb [va:b] дієслово visitor ['vızıtə] відвідувач voyage ['voi-id3] морська подорож wait [weit] очікувати way [wei] шлях; спосіб vet [iet] ще

ı

II

be [bi:] was [wbz], were [ws	s:] been [bi:n]бути
beat [bi:t] beat [bi:t]	beaten [ˈbi:tn]бити
become [bɪˈkʌm]became [bɪˈkeɪm]	become [bɪˈkʌm] ставати ,
	стати
begin [bɪˈgɪn]began [bɪˈgæn]	begun [bɪ'gʌn]починати(ся)
bite [baɪt]bit [bɪt]	bitten [bɪtn]кусати
blow [bləʊ]blew [blu:]	blown [bləʊn]д ут и
break [breik]broke [brəök]	broken [ˈbrəʊk(ə)n]. ламати(сь)
bring [briŋ]brought [brɔ:t]	brought [brə:t]приносити
buy [baɪ] bought [bɔ:t]	bought [bɔ:t]купувати
catch [kætʃ]caught [kɔ:t]	caught [kə:t]ловити,
	схоплювати
choose $[t ju:z]$ chose $[t jo z]$	chosen [ˈtʃəʊzn]вибирати
come [kʌm] came [keɪm]	come [kʌm]приходити
do [du:] did [dɪd]	done [dʌn]робити
drink [driŋk]drank [dræŋk]	drunk [drʌŋk]пити
eat [i:t]ate [æt]	eaten [ˈiːtn]їсти
fall [fo:l] fell [fel]	fallen [ˈfɔ:ln]падати
feel [fi:l] felt [felt]	felt [felt]відчувати
fight [faɪt]fought [fɔ:t]	fought [fə:t]боротись
find [faind]found [faond]	found [faond]знаходити
fly [flai]flew [flu:]	.flown [fləʊn]літати
get [get] got [gpt]	got [gɒt]одержувати,
	ставати
give [gɪv] gave [geɪv]	given [ˈgɪvn]давати
go [gəʊ]went [went]	gone [gɒn]йти, ходити
have [hæv] had [hæd]	had [hæd]мати

Ш

hit [hɪt]	потрапляти
held [held]	тримати
known [nəʊn]	знати
learnt [lɜːnt]	учити,
	засвоювати
left [left]	залишати
lit [lɪt]	запалювати
lighted ['laɪtɪd]	запалювати
lost [lɒst]	губити
made [meɪd]	виготовляти
read [red]	читати
ridden [rɪdn]	їздити верхи
run [rʌn]	бігти
said [sed]	сказати,
	говорити
seen [si:n]	бачити
sent [sent]	надсилати
sung [sʌŋ]	співати
spoken ['spəʊkn]	розмовляти
swum [swʌm]	плавати
taken ['teɪkn]	брати, взяти
taught [tɔ:t]	навчати
thrown [⊖rəʊn]	кидати
woken ['wəʊkn]	прокидатися
won [wʌn]	вигравати,
	перемагати
written [ˈrɪtn]	писати
	held [held]

Ш

I

П